in not just a number

York Region's 2018 Homeless Count

Working Together to Prevent, Reduce and End Homelessness

April 2019



Reader's Notes

Citing this report: York Region, York Region's 2018 Homeless Count: Working Together to Prevent, Reduce and End Homelessness, April 2019.

The terms 'overrepresentation' and 'underrepresentation' are observations of descriptive statistics, and unless otherwise specified, over/under representations are not statistically validated.

"Indigenous" and "Aboriginal" terminology have been used in accordance with the federal and/or provincial survey questions and/or Census language.

Accessible formats or communication supports are available upon request. Please contact 1-877-464-9675

Table of contents

Executive summary	3
Introduction	5
What does homelessness look like in York Region?	7
I Count methodology	9
Point-in-Time count and Registry Week	12
A snapshot of different homeless experiences	12
l Count survey findings	14
Gender	14
Age	15
Age of first homeless experience	15
Youth	16
Foster care/group home	16
Seniors	17
Households	17
Families with children	18
Singles	18
Indigenous peoples	19
Sexual orientation	20
Immigrants and refugees	21
Ethno-cultural diversity and language	21
Emergency shelter stays	22
Length of time in York Region	22
Veterans	22
Income	23
Health conditions	23
Reasons why people experience homelessness in York Region	24
Episodic homelessness	24
Chronic homelessness	25

Assessing vulnerability
Acuity level by respondent type26
Other VI-SPDAT findings: Interactions with health, justice, and crisis services
Overall acuity results of respondents
Connecting people to the right services and supports 28
I Count 2020
Conclusion - Next Steps, Continuous Improvement 30
Appendix A: Community engagement and collaboration 31
Appendix B: Communications strategy
Appendix C: Methodology33
Appendix D: Training
Appendix E: Point-in-Time count survey, Tuesday, April 17, 2018
Appendix F: Point-in-Time count tally sheet, Tuesday, April 17, 2018
Appendix G: Registry Week count survey, April 18 to April 20, 2018
Appendix H: Registry Week count tally sheet, April 18 to Friday, April 20, 2018
April 18 to Friday, April 20, 2018
April 18 to Friday, April 20, 2018
April 18 to Friday, April 20, 2018
April 18 to Friday, April 20, 2018

York Region is vibrant and prosperous.

However, homelessness does exist.

We want to mitigate and end homelessness so we set out to find out who is homeless and why.

This is a story of hope as we continue to take steps to prevent, reduce and end homelessness.

Thank you and acknowledgements

Work of this depth and breadth required many perspectives, resources and talents. York Region thanks all the citizens and Regional staff who participated in I Count. As well, we thank our community partners, including food banks, meal programs, libraries, local municipalities, emergency and transitional housing, drop-in programs, Violence Against Women shelters, mental health agencies, York Regional Police, and Conservation Authorities for working together to make the count a successful community event.

The Region thanks and acknowledges the Lived Experience Working Group for helping us gain a better understanding of homelessness in York Region. As well, we would like to thank the City of Toronto for sharing their advice, lessons learned and resource materials. Leveraging these experiences and knowledge made our methodology and strategies more rich and meaningful.

Finally, The Region also acknowledges United Way Greater Toronto for their insights and thanks them for partnering with The Region to plan and implement the count.

I Count was a four day event that mobilized York Region citizen volunteers, community organizations and staff to count and survey people who are homeless.

Executive summary

From April 17 to 20, 2018, The Regional Municipality of York (The Region), community partners, agencies and citizen volunteers participated in the first Region led homeless count, I Count, I'm not just a number (I Count), and the second homeless count in York Region.

I Count goals:

- better understand the scope of homelessness to make the right investments in solutions
- help connect people to the right services and supports
- help people with the greatest needs get the supports they need

The findings will inform service system delivery, help target investments to get ahead of the number of people experiencing homelessness, and shed light on the needs and barriers facing residents.

I Count was part of the first Ontario-wide effort to better understanding homelessness. All 47 Service Managers across Ontario led a count in their communities in 2018. I Count was mandated by the Province of Ontario, under the *Housing Services Act*, 2011 each Service Manager is required to conduct homeless counts every two years.

I Count also met federal requirements under the Homelessness
Partnering Strategy, which similarly requires Community Entities to
conduct a Point-In-Time count every two years. The Homelessness
Partnering Strategy is a federal community-based homeless
strategy aimed at preventing and reducing homelessness.
Community Entities are the community bodies entrusted by
the federal government to administer the funding streams and
strategies designed to address local homeless issues. In York
Region, United Way Greater Toronto is the Community Entity
responsible for the Homelessness Partnering Strategy.

In preparation for the count (refer to Appendix A and C):

- 238 people were trained and participated in I Count, including 88 Regional staff with specific expertise (e.g., social workers) and 150 citizen volunteers trained to successfully connect with as many people experiencing homelessness as possible, and to support three field offices.
- A working group of front-line staff who work with individuals experiencing homelessness was formed to identify known locations of people sleeping outdoors. This included organizations across York Region, York Regional Police, Conservation Authorities, Ontario Works and staff from Emergency Medical Services, Forestry, Housing and Social Services.
- A Lived Experience Working Group of individuals who had experienced homelessness was formed to advise and provide feedback on all aspects of I Count's planning and execution, including methodology, known-locations, care package contents and communication materials.

Executive summary 1



During the count:

- Trained staff and volunteer teams visited 44 outdoor locations and 47 indoor community locations across York Region where individuals experiencing homelessness are known to frequent.
- There were 82 shifts across the four days, and staff and volunteers worked from 7:30 a.m. to 10 p.m. Staff and volunteers conducted surveys at emergency and transitional housing facilities, outdoor locations, meal programs, public libraries, food banks and local drop-in centres. Surveys were also carried out by staff of the four Violence Against Women shelters in York Region.
- York Region Forestry and Emergency Medical Services staff helped volunteers reach people outdoors during I Count, and York Regional Police were consulted on the safety plan.
- Two events designed to attract youth were held in partnership with 360Kids and The Salvation Army, and attended by 55 youth.

The Region's approach focuses on homelessness prevention, housing stability and wraparound programs. These strategies and services keep residents at-risk of homelessness housed, and help people experiencing homelessness become permanently housed, as quickly as possible.

The findings from I Count will inform service system delivery, help to target investments to prevent and mitigate homelessness, and shed light on the needs and barriers facing residents experiencing homelessness. I Count data will be shared with community partners and agencies serving persons who are homeless to support and enhance service delivery. The findings will also help inform the 2019 update to The Region's 10 Year Housing and Homelessness Plan, *Housing Solutions: A place for everyone*.

Moving forward

- Results will inform service planning and ensure people are being connected to the right services and supports that assist them to find and/or keep housing.
- The data will be shared with community partners and homeless serving agencies to support investments and enhance service delivery.
- The findings will inform actions in the 2019 update to The Region's 10 year Housing and Homelessness Plan, Housing Solutions: A place for everyone.



I'm not just a number

Key findings

from the 224 individuals who completed the survey





were refugees or refugee claimants



80%* were not immigrants or refugees



were Indigenous or had Indigenous ancestry.

identified as being part of a racial group other than White.

were youth (aged 16-24)



*3% did not answer or did not know. Percentages do not add to 100 due to rounding.

Top five causes of homelessness in York Region*:

- 25% family conflict
- 16% job loss
- 15% illness or medical condition, hospitalization or treatment program
- **14%** unable to pay rent/mortgage
- 13% addiction, substance use, mental health or domestic abuse

Most common income sources:





Ontario Works

Disability benefits Employment (includes Ontario **Disability Support** Program)

Health and Mental Health:





were

chronically

homeless

had a medical condition



had an addiction



^{*} Respondents could select more than one response.



I Count headquarters staff.

Introduction

York Region's 2018 Homeless Count took place from April 17 to 20, 2018

The Regional Municipality of York (The Region), community partners, agencies and citizen volunteers participated in the first Region led homeless count from April 17 to 20, 2018, I Count, I'm not just a number (I Count), the second homeless count in York Region.

I Count collected data, including names of people experiencing homelessness, to gain a better understanding of the needs and barriers facing residents in York Region.

A total of 389 people were found to be homeless on April 17, 2018, of which 224 completed a survey. Multiple cross-sector community partners were mobilized, and nearly 240 staff and citizen volunteers conducted surveys at 47 indoor locations and 44 outdoor locations (refer to Appendix A). Representatives from York Regional Police, Forestry, Emergency Medical Services, Social Services, Conservation Authorities and Ontario Works – all worked together to help plan and deliver the homeless count over a four day period.

A comprehensive communications strategy (refer to Appendix B) built awareness of homelessness in York Region, encouraged people who are homeless to take part in the survey, and helped recruit volunteers to conduct surveys and support field offices.

The Region partnered with United Way Greater Toronto to coordinate provincial and federal homeless count requirements

The Region is the provincially designated Service Manager responsible for homelessness prevention and housing stability. As one of 47 Service Managers*, The Region is mandated by the Province of Ontario to count people experiencing homelessness every two years. In 2018, all 47 Service Managers in Ontario participated in a homeless count.

United Way Greater Toronto (UWGT) is one of more than 50 Community Entities under the Federal Government's Homelessness Partnering Strategy. A Community Entity is responsible for implementing and administering the federal strategy to address local homelessness issues through the federal designated communities funding stream. Similar to provincial requirements, the Federal Government mandates Community Entities to conduct a Point-in-Time count every two years.

The first Point-in-Time Count in York Region was conducted by UWGT in 2016. For I Count, The Region worked closely with UWGT to gain insights from their experiences. UWGT staff partnered in planning and implementing the count, and played a key role in supporting field offices during the count. I Count findings were submitted on behalf of UWGT to meet its Federal mandate for Everyone Counts, 2018 National Coordinated Point-in-Time Count. Data collected from over 60 communities across Canada will inform the national picture of homelessness.

I Count findings will also be shared with other community partners and agencies serving people experiencing homelessness to assist with community planning and investments, and enhance service delivery.

Introduction 5

^{*} Service Managers across Ontario are responsible for the development, implementation and delivery of human services.



Thank you package given to survey respondents.

I count included people who were unsheltered, emergency sheltered and provisionally accommodated.

During I Count, staff and volunteers counted and connected with people who were sleeping outdoors (rough), who were staying in emergency housing (shelters) or short-term transitional housing, and people staying temporarily with friends (couch surfing).

In York Region, homelessness is estimated to be less than 1% of the overall population.

Over the years, The Region's focus on housing stability and homelessness prevention has yielded positive results. With a focus on diversion and prevention, homelessness can be mitigated and hopefully one day eliminated. The findings will help inform service system program delivery to help individuals find and keep housing, and connect individuals to services and supports.

235,000

people are homeless in Canada in a given year, or 35,000 a night.¹



I Count promotion on bus shelters

What does homelessness look like in York Region?

York Region is home to nearly 1.2 million people of all ages and ethnic backgrounds. It is one of Canada's fastest growing communities and the third largest municipality in Ontario². York Region is prosperous, diverse and vibrant with communities where residents work, play and access services.

Homelessness is a reality for a very small portion of York Region residents. Homelessness in York Region includes people living outdoors, in emergency housing facilities, seasonal shelters, Violence Against Women shelters or staying at a friend's. Others, who were not enumerated in I Count, include people are at-risk of homelessness, precariously housed or are temporarily sheltered in hospitals and foster care. Perhaps the most challenging aspect of understanding homelessness is that much of homelessness is hidden. Estimates suggest that up to 80% of people who experience homelessness in Canada are not visible.³

The population surveyed during I Count includes youth, adults and seniors, single individuals and family households with children. There was no one 'typical' profile of someone experiencing homelessness in York Region. People surveyed ranged in age, household composition, income, and reasons why they became homeless. There are, however, a number of key factors noted below that affect many homeless and at-risk residents.

Since 2013, The Region has made a significant strategic shift from 'managing' homelessness to a more focused approach on homelessness prevention and housing stability. By targeting investments and resources on prevention, diversion, wraparound and housing retention supports, while still making crisis supports available, The Region has become increasingly successful in helping residents achieve long-term housing stability and independence.

Homelessness in York Region is an important and timely issue to address as York Region grows in population

complexity and diversity. Also, factors such as the economy, societal pressures, availability of supports and services and affordable housing can impact the number and needs of people experiencing homelessness.

The Canadian **definition of homelessness** states that homelessness describes "the situation of an individual, family or community without stable, safe,

permanent, appropriate housing, or the immediate prospect, means and ability of acquiring it." 4

"Homelessness describes a range of housing and shelter circumstances, with people being without any shelter at one end, and being insecurely housed at the other. That is, homelessness encompasses a range of physical living situations, organized here in a typology that includes:

- Unsheltered, or absolutely homeless and living on the streets or in places not intended for human habitation;
- Emergency Sheltered, including those staying in overnight shelters for people who are homeless, as well as shelters for those impacted by family violence;
- Provisionally Accommodated, referring to those whose accommodation is temporary or lacks security of tenure, and;
- At-Risk of Homelessness, referring to people who are not homeless, but whose current economic and/ or housing situation is precarious or does not meet public health and safety standards." 5

Introduction 7



I Count training.

Traditionally, rental housing has provided an affordable housing option for young people and seniors who do not wish to own, for residents living on low and moderate income and workers who cannot afford the ownership market. In York Region, 14.1% of the housing stock is rental units⁶ and the vacancy rate is at 1.7% for purpose-built rental apartments⁷. This is well below a healthy vacancy rate of 3% and results in a limited supply of affordable housing options. From 2008 to 2018 the average re-sale home prices rose by 112%, while the average family income rose by 13%¹⁰, making it difficult for individuals and families to make ends meet.

More households are at-risk of homelessness

The lack of affordable housing options for low and moderate income households can contribute to people being at-risk of homelessness. In 2016, 52% or 26,060 renter households in York Region spent 30% or more of their total income on housing¹¹, an increase of over 7% from 2011¹². People who spend more than 30% of their income on housing are said to be cost burdened or living in unaffordable housing.

Individuals and families living in unaffordable housing can be at-risk of homelessness. When at-risk households experience a crisis, such as sudden job loss or a major health issue, they are

more likely to experience homelessness than people living in housing that is affordable.

Preventing homelessness is less expensive than managing it

The Mental Health Commission of Canada's At Home/
Chez Soi study found that "every \$10 invested in Housing
First* services resulted in an average savings of \$21.72 for
participants with the highest needs¹³. The main cost offsets
were psychiatric hospital stays, general hospital stays (medical
units), home and office visits with community-based providers,
jail/prison incarcerations, police contacts, emergency room
visits, and stays in crisis housing settings and in single room
accommodations with support services¹⁴."

Managing homelessness once people have lost their homes is expensive, and it can be very difficult to find a new, affordable place to live. For this reason, The Region works to house and support people who become homeless to find and keep housing as quickly as possible, and focuses on action to help prevent people from becoming homeless in the first place.

* Housing First is a recovery-oriented approach to ending homelessness that centers on quickly moving people experiencing homelessness into independent and permanent housing and then providing additional supports and services as needed.



I Count methodology

The Region conducted a joint Point-in-Time Count and Registry Week

I Count took place over four days and included people in emergency housing, on the streets and people experiencing hidden homelessness such as couch surfing or staying with friends and family because they have nowhere else to live (see Appendix M for definitions).

I Count connected with as many people as possible that were experiencing homelessness by using a combination of two homeless count methods: Point-in-Time Count and Registry Week (refer to Appendix C).

A Point-in-Time count provides a snapshot of homelessness over a single 24-hour period. In York Region, the Point-in-Time Count looked at how many people were homeless on April 17, 2018. The count was conducted at emergency housing facilities and transitional housing units*, and I Count teams visited "known outdoor locations" where people experiencing homelessness were known to stay. The known locations were determined by a group of frontline homeless-serving staff and agencies, and people with lived experience. Information on these locations is being maintained as confidential to protect the individuals living outside.

The Point-in-Time count was accompanied by a **Registry Week**, which is a multi-day count that took place from April

17 to 20, 2018. Teams visited locations such as libraries, food banks, drop-in centres and meal programs over the four-day period, to try and connect with as many people experiencing homelessness as possible.

People experiencing hidden homelessness are difficult to identify. Enumeration methods will likely not reflect the full scope of homelessness in a community¹⁵. Possible methods to connect with people experiencing hidden homelessness are magnet events and conducting surveys by phone. To connect with people experiencing hidden homelessness, The Region had a dedicated telephone line where participants could complete the survey by phone. The Region also held two events designed to attract youth, in partnership with 360Kids and The Salvation Army.

Vulnerability assessments were conducted to support prioritization

A survey and a vulnerability assessment were completed for each consenting respondent, in order to identify people that are chronically homeless (defined as currently homeless and have been homeless for 6 months or more in the past year) and have a high vulnerability. Information collected included age, health, housing, duration and/ or reasons for homelessness. The data collected forms a contact list which is used to refer individuals and families with the highest needs to housing.

A total of 238 people were trained and participated in 1 Count.

I Count methodology 9

^{*} Transitional housing is a temporary type of accommodation that is meant to bridge the gap from homelessness to permanent housing by offering elements such as structure, supervision, support, life skills, and education.

In preparation for I Count, 150 citizen volunteers and 88 Regional staff were trained to successfully connect with people experiencing homelessness and help support three field offices. Survey training included an overview of the I Count initiative, how to approach individuals experiencing homelessness and complete the survey, and provided an overview of the I Count Safety Plan. I Count adapted the City of Toronto's Point-in-Time Count 2013 Safety Plan to reflect the York Region context, with additional input from York Regional Police (refer to Appendix D).

During I Count, trained teams visited 44 outdoor locations and 47 indoor community locations across York Region where individuals experiencing homelessness are known to frequent. Trained staff and community volunteers conducted surveys at emergency and transitional housing facilities, hotels/motels, outdoor locations, meal programs, public libraries, food banks and local drop-in centres. Surveys were also carried out by staff of the four Violence Against Women shelters in York Region.

In January 2016, UWGT conducted Count Me In, the first Point-in-Time Count of homelessness in York Region.

The Point-in-Time Count provided a snapshot of the number of sheltered and unsheltered homeless individuals in York Region. Following Count Me In, The Region partnered with UWGT and prepared a joint report Understanding the Numbers, Working Together to Prevent, Reduce and End Homelessness in York Region. This report included data from The Region's emergency housing Homeless Individuals and Family Information System (HIFIS) database and the findings from Count Me In.

In 2018, The Region worked closely with UWGT to plan and implement I Count, I'm not just a number.

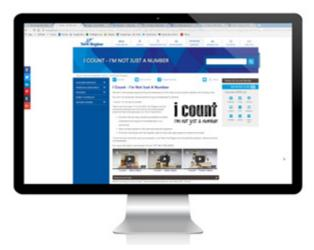
Where available, this report compares data with the 2016 Count Me In, Point-in-Time Count. The different methodologies used in the count are highlighted below to help understand the findings.

As the 2018 count uses a longer time frame and visited more indoor and outdoor locations, the overall numbers in 2018 are higher.

Methodology highlights

Response Time of Year Duration	Count Me In 2016 Winter Over a 24-hour period	I Count 2018 Spring Over a four-day period
	Survey	location
UnshelteredLiving in public space	 Volunteers visited 16 indoor and 17 outdoor locations. 	Volunteers visited 44 outdoor and 47 indoor locations.
ShelteredEmergency housingViolence Against Women (VAW) shelters	 Volunteers visited five emergency housing facilities. Shelter staff surveyed participants across four VAW shelters. Two seasonal shelters were open during Count Me In. 	 Volunteers visited six emergency housing facilities. Shelter staff surveyed participants across four VAW shelters. The seasonal shelters were closed during I Count.
 Provisional Transitional housing Temporarily with others (hidden) Hotel or motel 	 Six transitional or second stage housing sites were counted. During the 2016 Count Me In, there were no requirements to count hidden homelessness. Volunteers did not visit hotel/motels. 	 Eight transitional or second stage housing sites were counted. During the 2018 I Count there were requirements to count hidden homelessness. Held two youth magnet events and had a dedicated phone line for surveys. Volunteers visited hotel/motels.









I Count results reflect a minimum number of people who are experiencing homelessness in York Region

I Count found 389 individuals who were experiencing homelessness on Tuesday, April 17, 2018. There may have been more as this is a snapshot of homelessness and it is unknown if the count and survey results entirely reflects York Region's homeless population. York Region is a large municipality with over 1,700 km² and has a mix of urban and rural communities. Locating every resident experiencing homelessness is a challenge, especially counting people experiencing hidden homelessness.

From April 17 to 20, 2018, 224 individuals completed a survey. The accuracy of survey information relies on the voluntary disclosure of information from individuals experiencing homelessness.

On April 15 and 16, 2018 there was a severe ice storm in York Region. This likely disrupted people living outdoors' usual living arrangements. It may have either caused them to move to other unsheltered locations that offered more protection from the elements, or go indoors for warmth. It is impossible to know the exact effect that the ice storm had on enumerating people living unsheltered.

I Count made every effort to minimize duplicates through data cleaning and de-duplication.

The data collected was reviewed by a team of analysts, and checked independently by four analysts for duplicates. As a result, seven duplicate surveys were removed from the I Count dataset.

I Count methodology 11

			_	•	= ~V~
Pι	nin	1 1 _11	1_I	ıme	count*
				11116	COUIL

			i dilit ili ililio ddalit
	2016 Count Me In (263 individuals)	2018 I Count (389 individuals)	389 people were experiencing homelessness on April 17, 2018 in York Region
	7	44	Unsheltered: People living in public spaces. Includes people observed to be homeless on April 17 but did not complete a survey, and people self-identifying as homeless on April 17 at the time they were surveyed.
2	221	221	 Sheltered: People staying in emergency housing, or in Violence Against Women (VAW) shelters. Includes occupancy totals from emergency housing and Violence Against Women (VAW) shelters on April 17. 153 in emergency housing (2018 I Count) 68 in Violence Against Women shelters (2018 I Count)
	35	124	Provisionally accommodated: People staying in transitional housing, couch-surfing (living temporarily with others), or in a hotel/motel. Includes occupancy totals from transitional housing, surveys for people couch surfing (living temporarily with others), and people living in hotel/motel who were homeless on April 17. 58 in transitional housing (2018 I Count) 62 staying temporarily with others (2018 I Count) 4 staying in a hotel/motel (2018 I Count)
	2016 Count Me In (263 individuals)	2018 I Count (389 individuals)	Registry Week* 224 people were surveyed during April 17 to 20, 2018
	5	34	Unsheltered: People living in public spaces.
2	121	96	Sheltered: People staying in emergency housing, or in Violence Against Women (VAW) shelters.
	17	94	Provisionally accommodated: People staying in transitional housing, couch-surfing (living temporarily with others) or in a hotel/motel.
			* Note: higher numbers in 2018 may be attributable to methodological differences



A snapshot of different homeless experiences

Who is living unsheltered?

- The majority (82%) were male; 18% were female
- 1 in 5 (21%) were youth
- 79% were single or had no family members staying with them that night
- Almost 4 in 5 (79%) were homeless six months or more in the past year
- 18% were first homeless at the age of 16 or younger; 1 in three (35%) at age 24 or younger

 About a quarter (26%) were in foster care or group homes at some point in their lifetime

41%	26 %	44%	50 %
had a	had a	had an	had a
medical	physical	addiction	mental
condition	disability		health issue

Who is staying in emergency housing?

- 53% are female; 45% are male
- Almost 1 in 3 (32%) are youth
- 4 in 5 (80%) are single or had no family members staying with them that night
- Over 1 in 3 (35%) were homeless for at least six months in the past year
- 1 in 5 (20%) came to Canada as an immigrant or refugee/refugee claimant
- A quarter (26%) were first homeless at the age of 16 or younger; 47% at age 24 or younger
- 15% were in foster care or group homes at some point in their lifetime

32 %	25 %	24 %	40%
had a	had a	had an	had a
medical	physical	addiction	mental
condition	disability		health issue

Who is staying in provisional accommodations?

- 57% are male; 40% are female
- 1 in 5 (21%) are youth
- More than three quarters (78%) are single or had no family members staying with them that night
- 41% were homeless for at least six months in the past year
- 16% came to Canada as an immigrant or refugee/refugee claimant
- 18% were first homeless at the age of 16 or younger; 2 in 5 (44%) at age 24 or younger
- 1 in 5 (20%) were in foster care or group homes at some point in their lifetime

40%	38 %	41%	55 %
had a	had a	had an	had a
medical	physical	addiction	mental
condition	disability		health issue



I Count survey findings

The following responses are taken from the 224 people that completed I Count surveys from April 17 to 20, 2018 (refer to Appendix E and G for survey questions and Appendix J for detailed data tables).

Gender

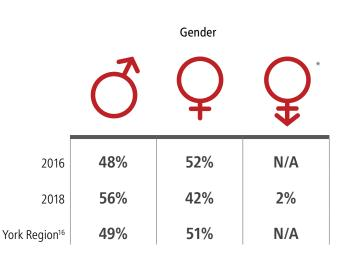
Over half of respondents (56% or 125) identified as male, 42% (95) identified as female, and 2% (less than five individuals) identified as gender queer/gender non-conforming/don't know, or declined to answer. Compared to 2016, there is an 8% point increase in males and a 10% point decrease in females.

Both counts showed an over-representation of males and underrepresentation of females compared to the overall York Region population.

The 2018 GTHA and Simcoe County homeless count findings were similar to I Count as more than half of respondents were male. All counts in the GTHA and Simcoe County consistently found that more than half of homeless respondents were male (refer to Appendix K and L for all GTHA and Simcoe comparators).

Every person has their own story, background and reasons why and how they became **homeless**.

- Youth, I Count Speaker's Corner



^{*} Gender queer, gender non-conforming, don't know or decline to answer (responses were merged to maintain respondent anonymity)

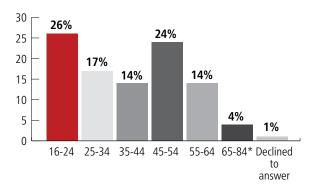
Age

The majority of respondents (69% or 154) were adults 25 to 64 years of age, over a quarter (26% or 58) were youth 16 to 24 years of age, and 4% (9) were seniors (aged 65 and over). Compared to 2016, there was a 7% point increase in adults and 8% point decrease in youth, with similar proportion of seniors over 65 across both counts.

The chart presents the age of respondents by deciles or groups and when age was divided into deciles, youth aged 16 to 24 were the largest age group at 26% (58), followed by adults aged 45 to 54 (24% or 54).

The chart reflects adult survey respondents aged 16 and over and excludes dependent children aged 15 and under.

Respondent age groups, 2018



* Deciles merged to maintain respondent anonymity.

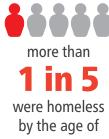
Age of first homeless experience

Almost half of respondents, (44% or 98) became homeless at or before the age of 24, and of those 21% (48) became homeless at or before the age of 16.

Youth who leave home at an early age (16 and younger)¹⁷

Research demonstrates the following characteristics are high among youth who become homeless at an early age (16 and younger):

- Experience multiple episodes of homelessness
- Are involved with child protection services
- Are tested for Attention Deficit Hyperactivity Disorder
- Experience bullying
- Are victims of crime once homeless, including sexual assault
- Have greater mental health and addictions symptoms
- Experience poorer quality of life
- Attempt suicide
- Experience chronic homelessness





I Count survey findings



Volunteer during I Count.

Youth

The 2016 count found that 34% or 48 youth were experiencing homelessness. In comparison, youth (15 to 24 years of age) represented just 13% of York Region's overall population, in 2016¹⁸. The trend has continued in 2018, the 2018 count found that 26% or 58 youth were experiencing homelessness.

Two thirds of respondents (66% or 38) were males and 16% (nine) identified as LGBTQ2S.

Over half of respondents (53% or 31) reported having a mental

Half of respondents (50% or 29) were homeless for at least six months in the past year.

York Region had the highest percentage of respondents that identified as youth (26%) when compared to Peel (23%), Simcoe (18%), Durham (16%), Hamilton (13%), and Toronto (10%).

Facts about homeless youth in York Region

- The majority (88%) were single or had no family members staying with them that night
- Half (50%) were homeless for at least six months in the past year
- 14% came to Canada as an immigrant or refugee/ refugee claimant
- Over half (53%) had a mental health issue

16%	16%	10%	38 %
identified	had a	had a	had an
as LGBTQ2S	medical	physical	addiction
	condition	disability	

Foster care/group home

Of all respondents surveyed, 19% (42) had been involved with the foster care or a group home system at some point in their life.





"Brian" from I Count homelessness awareness poster.

Seniors

Older adults 55 and over made up 18% of respondents.

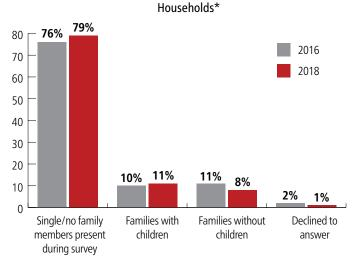
Seniors aged 65 and over were underrepresented and made up 4% of respondents (nine). In comparison, seniors made up 15% of the overall York Region population¹⁹.

The York Region Seniors Strategy indicates that seniors are the fastest growing population group in York Region. According to the 2016 Census, the number of seniors grew by 34% between 2011 and 2016²⁰.

The 2018 GTHA and Simcoe County homeless count findings were similar to I Count findings, where 5% or less identified as seniors. Note that Peel's finding of 16% is higher because they used an age bracket for seniors of 55 and older (see Appendix L).

Singles

Of the respondents surveyed, 79% (177) were single (or had no family members staying with them during the survey), a 3% point increase from the 2016 count. In comparison, 6% of the York Region total population age 15 and older lives alone.



^{*} Percentages will not add to 100% due to rounding.

I Count survey findings



"Olivia and Grace" from I Count homelessness awareness poster.

Families with children

Of the respondents surveyed, 11% (25) were accompanied by 47 dependent children. More than half, or 13 of the 25 families with children were single parents, and all but one of the 13 single parent families were headed by mothers. Similarly in 2016, 10% of respondents were parents' accompanied by 20 dependent children, with all but one household headed by mothers.

Of the 47 dependents aged 15 and under attached to survey respondents, 22 dependents (or 47% of all dependents) were with respondents at a Violence Against Women shelter, 11 dependents (23%) were in a family emergency housing facility, five (11%) were couch-surfing, and nine (19%) were either in a transitional unit, second-stage housing at a Violence Against Women shelter, or did not declare where they were staying that night.

66 Homeless people look like any other people...

- Youth, I Count Speaker's Corner

dependents ages 15 and under were experiencing homelessness





Staff and citizen volunteers during I Count.

Indigenous peoples

Of the respondents surveyed, 17% (37) identified as Indigenous or having Indigenous ancestry. This is an increase of 4% points (19) compared to 2016. Indigenous populations are overrepresented in the homeless count, as less than 1% of the overall York Region population report Aboriginal identity²¹.

The findings also indicate that Indigenous respondents became homeless seven years earlier than non-Indigenous groups (26 years of age versus 33 years of age for non-Indigenous participants).

People who identified as Indigenous or as having Indigenous ancestry were present in several counts across GTHA and Simcoe County, representing 9% of respondents in Peel, 16% in Toronto, 17% in York, 21% in Durham, 22% in Hamilton, and 29% in Simcoe County.

In planning for the count, The Region engaged with the Chippewas of Georgina Island First Nation to advise them of the upcoming homeless count. The Region will continue to connect with members of the Band Council on Indigenous homelessness in our community.

Facts about people that identified as Indigenous

- **57%** were male; **43%** were female
- 27% were youth
- Almost 4 in 5 (78%) were single or had no family members staying with them that night
- Almost half (49%) were homeless for at least 6 months in the past year
- **30%** were first homeless at the age of 16 or younger; more than half (**54%**) from 24 or younger
- 38% had been in foster care or group homes at some point in their lifetime

43%49%43%65%had ahad ahad anhad amedicalphysicaladdictionmentalconditiondisabilityhealth issue

I Count survey findings 19



"John" from I Count homelessness awareness poster.

Sexual orientation

The majority of respondents (88% or 197) identified as heterosexual. Eight percent (17) identified their sexual orientation as LGBTQ2S, while 4% did not respond. This result is identical to the 2016 count. Findings also indicate that respondents who identified as LGBTQ2S became homeless for the first time 10 years younger than people who identify as heterosexual/straight (22 versus 32 years of age).

The 2018 GTHA and Simcoe County homeless count findings show that people who identified as LGBTQ2S ranged from 8% in York Region, Simcoe County, and Peel, 9% in Durham, and 11% in Toronto.



Facts about people that identified as LGBTQ2S

- More than half (53%) are youth
- 88% were single or had no family members staying with them that night
- 71% were homeless for more than six months in the past year

 Over a third (35%) first became homeless at 16 years of age or younger; 4 in 5 (82%) first became homeless as youth 24 or younger

35 %	35 %	41%	71%
had a	had a	had an	had a
medical	physical	addiction	mental
condition	disability		health issue

Immigrants and refugees

The majority of respondents (80%) who are homeless in York Region were not immigrants or refugees, 12% (26) were immigrants, 4% (10) were refugee or refugee claimants and 3% did not answer. There were no recent newcomer immigrants (people who came to Canada as an Immigrant in the past five years). While 47% of York Region residents were born in countries other than Canada²², the findings indicate that immigrants are underrepresented among the homeless population. The top three countries of origin for recent immigrants were China, Iran and Philippines.²³

Survey questions from Count Me In 2016 about immigrant and refugee status were different and therefore not comparable to I Count 2018.

In 2016, York Region had the third highest proportion of immigrant population (47%) in the Greater Toronto and Hamilton Area (GTHA), after Peel Region (51%) and Toronto $(47\%)^{24}$

Racial group and language

More than half of respondents (66% or 148) identified as White or European-Canadian. After White or European-Canadian, the most common racial group respondents identified with was Black or African-Canadian (13% or 30), and Aboriginal or Indigenous (10% or 23). Less than 3% of York Region's general population identified as "Black" in the 2016 Census, and less than 1% identified as "Aboriginal". Both the Black/African-Canadian and Aboriginal/Indigenous groups were found to be overrepresented compared to the overall York Region population.

Of the respondents surveyed, 12% (25) identified as being Asian, West Asian, Hispanic or Latin American, Arab, or South Asian. I Count respondents who identified as Asian (Chinese, Korean, Japanese) were underrepresented compared to York Region's overall population.

Despite the different racial backgrounds and cultural representation among respondents, the vast majority (91% or 204) of respondents felt most comfortable speaking only English. According to the 2016 Census, more than 120 different languages including English and French, were spoken in York Region, and 87% residents knew only English.²⁵

^{*} While 17% identified as Indigenous or had Indigenous ancestry in the Indigenous People Section (page 19), the current data point identifies 10% as identifying with the Aboriginal/Indigenous community. The difference can be attributed to respondents acknowledging their Indigenous ancestry in the first question, but not identify as belonging to the ethno-cultural group.

l Count 2018 Total		York Region' Total Populati	
White	66%	No comparable data	_
Black or African Canadian	13%	Black	2.5%
Aboriginal or Indigenous	10%	Aboriginal	0.5%
Asian (e.g., Chinese, Korean, Japanese, etc.)	3%	Chinese, Korean, Japanese	24%
West Asian (e.g., Iranian, Afghan, etc.)	3%	West Asian (e.g. 'Afghan' 'Iranian' etc.)	3.8%
Other (Hispanic or Latin American, Arab, or South Asian, e.g. East Indian, Pakistani, Sri Lankan, etc.)*	6%	Latin American, Arab, or South Asian (e.g. 'East Indian' 'Pakistani' 'Sri Lankan' etc.)	13%
South-East Asian (e.g. Vietnamese, Cambodian, Malaysian, Laotian, etc.)	0%	Southeast Asian, (e.g. 'Vietnamese', 'Cambodian', 'Laotian', 'Thai' etc.)	1.3%
Filipino	0%	Filipino	2.3%
Don't know	1%	_	_
Decline to answer	2%	_	_

Note: 14 respondents (6%) identified with two racial groups. * Responses have been merged to maintain respondent anonymity

I Count survey findings 21

Emergency shelter stays

Three in four respondents (75% or 169) stayed in emergency shelters in the year prior to the survey.



Length of time in York Region

A quarter of respondents (25% or 57) had been in York Region a year or less, while more than half (51% or 114) were in York Region for at least five years or more. Compared to 2016, there was an 8% point decrease in the number of respondents who have lived in York Region for a year or less.

Further analysis indicates that the majority of respondents (81% or 126) came from within Ontario and 5% (seven) from another province.

25% 26% Always been here More than 5 years 5% Don't know or 2018 declined to answer 18% 25% More than 1 year or less

Length of Time in York Region*

* Percentages will not add to 100% due to rounding.

Veterans

A small proportion of respondents (3% or six) declared they were veterans of the Canadian Military (Canadian Army, Navy, or Air Force) or RCMP. These findings are the same to the 2016 count.

For the 2018 GTHA and Simcoe County homeless counts, 5% or less of respondents identified as veterans.

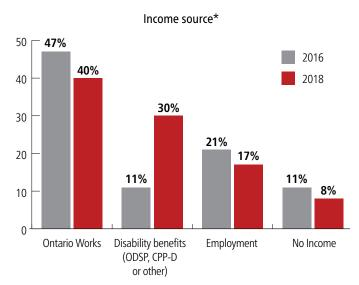


1 year to 5 years

Income

The majority of respondents (88% or 198) had at least one income source and 20% (45) reported more than one source of income. Ontario Works was the most common income source at 40% of respondents (89), followed by disability benefits at 30% (67), 17% of respondents (39) were employed and 8% of respondents (19) reported no income source.

Compared to 2016, there was a 7% point decrease in respondents receiving Ontario Works, a 4% point decrease in respondents that were employed, and a 3% point decrease in people who had no income source at all. The biggest difference between 2016 and 2018 was the 19% point increase in recipients receiving Disability Benefits (Ontario Disability Support Program, Canada Pension Plan-Disability, or other disability benefit).

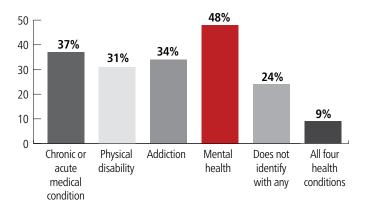


* Top 4 responses are provided. Respondents could select more than one response for this question and responses will not add to 100%. See Appendix I for full list of responses.

Health conditions

Struggles with poor health was a common theme in I Count findings. Almost half of respondents (48% or 107) reported a mental health issue, 37% (83) a medical condition, 34% (77) an addiction, and 31% (69) a physical disability. Nearly a quarter (24% or 54) did not identify with any of the listed health conditions, and 9% (20) identified with all the listed health conditions.

Respondents who self-reported health conditions



I Count survey findings 23



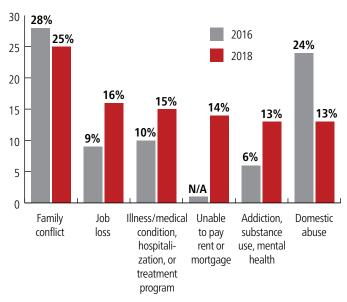
- Youth, I Count Speaker's Corner

Reasons why people experience homelessness

The reasons for homelessness in York Region are varied and in some ways different from the usual urban stereotype. A quarter of respondents (25% or 55) identified family conflict as the cause of their housing loss for the current episode of homelessness, followed by job loss (16% or 35), illness/medical condition, hospitalization, or treatment program (15% or 33), and unable to pay rent/mortgage (14% or 31). Both addiction/ substance use/mental health and domestic abuse were the next most common reasons for current housing loss, at 13% (30) each.

The largest increase between the 2016 and 2018 count on the reasons for homelessness were job loss (7% point increase) and addiction/substance use/mental health (7% point increase). The largest decrease was in domestic violence (11%) point decrease).

Reasons for Current Homelessness*



^{*} Top six responses are provided. Respondents could select more than one response for this question and responses will not add to 100%. See Appendix I for full list of responses.

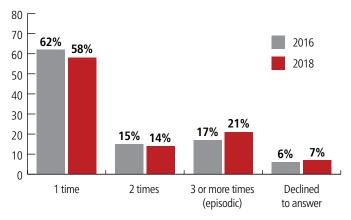
Episodic homelessness

Over half of respondents (58% or 129) experienced homelessness once in the past year. This is a decrease from 2016 (62% or 89).

One in five respondents (21% or 47) reported being homeless at least three times in the past year. This is an increase from 2016, where 17% of respondents (24) experienced episodic homelessness.

The 2018 GTHA and Simcoe County homeless counts showed respondents experiencing episodic homelessness ranged from 13% in Durham, 14% in Toronto, 21% in York Region and Simcoe County, to 24% in Peel.

Number of Times Homeless in the Past Year



Episodic homelessness: Have been homeless at least three times in one year.

Chronic homelessness

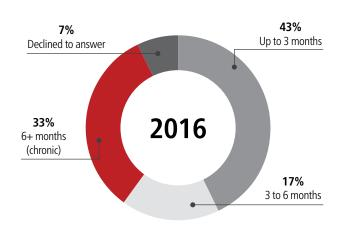
Of the respondents surveyed, 45% (100) identified being homeless for six months or more in the past year. In 2016, 33% (47) were homeless for six months or more. This is a 12% point increase in the number of people experiencing chronic homelessness in York Region.

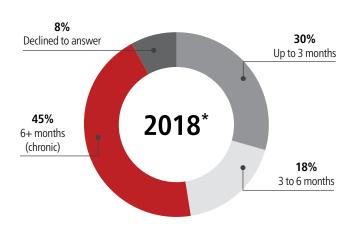
People experiencing chronic homelessness in I Count (45%) fell between the range of findings across counts in the GTHA and

Simcoe County. 2018 GTHA and Simcoe County counts found that people experiencing chronic homelessness ranged from 32% in Peel, 39% in Durham, 45% in York, 47% in Toronto, to 57% in Simcoe County.

Chronic homelessness: Currently homeless and have been homeless for six months or more in the past year.

Length of time homeless in the past year





^{*} Percentages will not add to 100% due to rounding.

Facts about individuals experiencing chronic homelessness

Of the 100 respondents who said they were homeless for six months or more in the year prior to the survey:

- 63% were male; 37% were female
- 29% were youth
- 84% were single or had no family members staying with them that night
- 18% identified as Indigenous or had Indigenous ancestry

- 57% were homeless once in the past year, and over a quarter (28%) were homeless three or more times in the past year
- 12% came to Canada as an immigrant or refugee/ refugee claimant
- Over a quarter (27%) were first homeless at the age of 16 or younger; half (50%) at 24 or younger
- A quarter (25%) were in foster care or group homes at some point in their lifetime
- 12% identified as LGBTQ2S

40%	30%	43%	51 %
had a	had a	had an	had a
medical	physical	addiction	mental
condition	disability		health issue

I Count survey findings 25

Assessing vulnerability

In addition to standardized survey questions, I Count included questions to assess the vulnerability of the respondents. This assessment tool is called the Vulnerability Index – Service Prioritization Decision Assistance Prescreen Tool (VI-SPDAT) (see Appendix C).

The VI-SPDAT is a pre-screening tool that identifies residents that have the highest level of vulnerability (acuity score) and who require assistance most urgently. The VI-SPDAT also identifies the level of support that best suit the residents'

needs. Three versions of the VI-SPDAT were used during I Count; one for adults 27 years of age and older, one for youth between 16 to 26 years of age, and one for families. Based on respondent answers to the VI-SPDAT questions, a low, medium, or high acuity score was determined.

The score provides an informative starting point to match people with the appropriate level and intensity of services to support them to find and keep housing, and to help prioritize services.

Of the 224 surveyed, 220 completed a VI-SPDAT during the count.

Acuity level by respondent type

Acuity scores from the VI-SPDATs showed that:

- **Families** most frequently scored high acuity (46% or 17 families)
- **Youth** most frequently scored medium acuity (52% or 33 respondents)
- **Single adults** most frequently scored medium acuity (47% or 56 respondents)

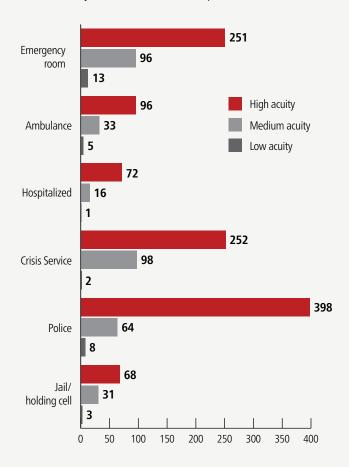
Acuity levels and associated supports are explained on page 27.

Other VI-SPDAT findings: Interactions with health, justice, and crisis services

Respondents were asked how many times they used an emergency health care service such as visiting an emergency room, took an ambulance, were hospitalized, interacted with police/justice system, or used crisis services in the past six months. Interactions with police could involve seeking help, discussions, or criminal activity.

The chart demonstrates the results based on respondents' acuity levels.

Acuity level and the number of service and system interactions in the past 6 months



Note: crisis services include sexual assault supports, mental health services, family/intimate violence aid, distress centers and suicide prevention hotlines.

overall acuity results of respondents

38%

HIGH ACUITY

38% scored high acuity. A high acuity score indicates individuals or families need permanent supportive housing with ongoing access to rent supports, community services or intensive case management supports to find and keep stable housing. Case management for this group is continuous and more intensive.

An example of a program that matches the type and intensity of supports needed for respondents with high acuity include a Housing First program, such as The Region-funded Home Now program delivered by the Canadian Mental Health Association. This Housing First programs helps move chronically homeless households into permanent housing as quickly as possible, and helps them remain housed through active intervention and continuous wraparound services. This program was launched in April 2018 and, as of March 2019, 45 residents who were experiencing chronic homelessness for the longest time and with the highest acuity have been housed.

48%

MEDIUM ACUITY

48% scored medium acuity. A medium acuity score indicates individuals or families have moderate health, mental health and/or behavioural health concerns, and are likely to achieve housing stability with short-term rent, income, social or health supports.

Examples of programs that matches the type and intensity of support needed for respondents with medium acuity are transitional housing and programs that offer short-term supports. Transitional housing provides a year or less housing support and offers structure, supervision, support, and/or life skills training to bridge the gap from homelessness to permanent housing. In 2018, 43 residents stayed in transitional housing units funded by The Region. The Short Term Assistance for Renters (STAR) Program combines a 24-month rent benefit and 30-month of intensive case management supports. Since the program started in 2016, 39 residents participated in the program with a 96% housing retention rate in 2018.

14%

LOW ACUITY

14% scored low acuity. A low acuity score indicates individuals or families do not require intensive supports, but need "light touch" assistance such as referrals to Housing Resource Centres. Often their homelessness can be self-resolved with minimal support and assistance.

Examples of a program that matches the type and intensity of support needed for respondents with low acuity include The Region's Homelessness Prevention Program or Housing Stability Program. The programs provide rent and/or utility assistance and assists with other housing costs. Since 2014, the Housing Stability Program has helped over 4,700 people to find and keep housing.

Assessing vulnerability 27



Connecting people to the right services and supports

The Region actively works to mitigate homelessness and prevent it wherever possible in the first place. I Count findings give The Region, community partners and agencies a better understanding of who is homeless, how long they've been homeless and provides insight into their level of need. This will allow The Region and community partners to make better investments in evidence-based solutions that are targeted and effective.

I Count findings informed The Region's first By Name List

The I Count surveys were used, with respondent consent, to form The Region's first By Name List (BNL). A BNL is a real-time list of individuals and families experiencing homelessness in a community. The Region is committed to knowing residents experiencing homelessness by name and understanding the unique needs and barriers faced, by matching people with the right services and supports. Knowing people by name and understanding their needs and the barriers they face, is a key component to connecting them to the right type and the right level of support. By having a BNL and an understanding of the most urgent needs of individuals and families, The Region and community partners can take critical steps towards helping people with the highest needs to find and keep housing, and work towards ending chronic homelessness in York Region.

After the count, individuals and families surveyed were prioritized on the BNL based on their level of vulnerability (acuity) and length of time homeless. The names of the individuals and families with the highest acuity and longest time homeless were brought forward to a newly formed Community Collaborative Table. The Community Collaborative Table is comprised of Regional staff and community service

providers that meet regularly to review and match priority residents on the BNL to appropriate and available program spaces. Since the count, the Community Collaborative Table has reviewed and matched I Count respondents who were longest homeless with the highest needs to programs that help them find and keep permanent housing. As of March 2019, 55 people were housed from the by name list.

An Integrated Service System will connect residents to programs and services that support housing stability.

Putting a prioritization and referral process into practice is a key element towards implementation of the Coordinated Access service delivery model, currently in development in The Region. Coordinated Access has a unified process for entry, assessment, and referral across multiple programs and services in a community, making it as simple and fast as possible for people who are homeless or at-risk of homelessness to find and access the services they need, including finding and keeping housing. Coordinated Access improves coordination among agencies while reducing redundancies in services as information and data becomes centralized and standardized. It also works to improve the client experience through improved access and support for system navigation. Coordinated Access operates based on a triage model, targeting and prioritizing individuals based on chronicity, individual needs, and vulnerability factors. It ensures the most vulnerable people in our community are referred to housing programs that are appropriate for their needs.



Media interview at I Count headquarters.

Building an integrated system requires that service providers have access to shared client data system wide. The Region has implemented a national homelessness database called the Homeless Individuals and Families Information System (HIFIS) that now supports a system-wide data sharing approach. The upgraded HIFIS database gives multiple agencies access to resident information to facilitate continuity and coordination of service and eliminates duplication. Its design makes it a useful tool for a coordinated system of service delivery, where service providers have access to the same information and residents do not need to tell their story multiple times.

Enhanced data, including I Count data, and the coordinated service delivery system, will inform gaps in the system and identify opportunities for future strategic and evidence-based investments to prevent, reduce and end homelessness in York Region.

I Count 2020

In an ongoing effort to improve the planning and implementation processes for the 2020 Count, The Region consulted with agencies, community partners, people with lived experience and citizen volunteers involved in I Count 2018, to gather information on what worked well and areas for improvement. This information will be used to plan for I Count 2020.

I know people are taking strides to end homelessness...

- Youth, I Count Speaker's Corner

I Count 2020 29



Staff and citizen volunteers during I Count.

Conclusion - Next Steps, Continuous Improvement

The Region has an ongoing commitment to strengthen the homelessness prevention and housing stability system. It has moved away from focusing on expensive crisis interventions to prioritizing prevention, diversion and housing stability. This has resulted in positive outcomes.

Results of the homeless count will help The Region, community partners and a broad range of organizations to better understand the needs and barriers of individuals and families experiencing homelessness or who are at-risk of homelessness. It will also help us create more seamless services for people experiencing homelessness.

Accurate and reliable data is essential to being able to invest in and deliver the right integrated and coordinated services to prevent, reduce and end homelessness.

I Count was also an opportunity for community partners, agencies and citizen volunteers to work together and engage with people experiencing homelessness. This important work provided a better understanding of the scope of homelessness and level of need for those experiencing it.

Although people experiencing homelessness in York Region is estimated to be less than 1% of the overall population and may not be as visible as in other urban centres, it is evident

that individuals and families are struggling to make ends meet and find affordable housing options. People are experiencing homelessness for longer periods of time and identified family conflict, job loss, health conditions (addiction/substance use/ mental health), inability to pay rent/mortgage and domestic abuse as the main reasons for homelessness.

This Region has the opportunity to address homelessness before it becomes a more significant problem. With a promising combination of a supportive citizen climate, strategic housing and homelessness planning, homeless prevention initiatives, and strong community partnerships, these will mitigate and make it possible to prevent, reduce and move toward ending homelessness in York Region.

Over time and over multiple counts, I Count data will be an indicator to demonstrate progress in preventing, reducing and ending homelessness in York Region, including tracking the progress towards ending chronic homelessness.

I Count data will be shared with community partners and agencies serving people experiencing homelessness to support investments and enhance service delivery, and the findings in this report will inform the 2019 update of The Region's 10-Year Housing and Homelessness Plan, *Housing Solutions: A place for everyone*.

Appendix A: Community engagement and collaboration

Extensive community engagement and collaboration made I Count a success

Several community partners worked together to make I Count a successful community event.

The Region facilitated a Lived Experience Working Group that provided advice and guidance in planning and implementing I Count. The Working Group provided input on survey questions, discussed potential survey locations and provided feedback on communication materials and care package contents.

Forty-seven separate indoor survey sites welcomed I Count staff and volunteers into their facilities and promoted I Count to their clients and staff through posters and word of mouth. During I Count, staff and volunteers conducted surveys at all emergency and transitional housing facilities in York Region, seven meal programs, six food banks, and eight drop-in centres. Internal staff at the four Violence Against Women shelters in York Region also carried out surveys. Local municipal libraries helped facilitate I Count by welcoming I Count staff and volunteers in 11 public libraries across York Region.

During I Count, specialized survey teams visited 44 outdoor known locations to connect with people living outdoors. The locations were informed by a "Known Locations Working Group" made up of more than 20 front- line staff across 11 organizations in York Region. The known locations of outdoor homelessness were also informed by two Conservation Authorities.

Conservation Authorities mapped areas regularly occupied by individuals experiencing homelessness, and Forestry staff helped survey teams navigate forested areas safely. Conservation Authorities avoided removing tents and did not ask people to move during I Count, so that survey teams could connect with, and offer help to people experiencing homelessness.

York Regional Police also helped identify known locations by providing data from 911 calls regarding someone experiencing homelessness in York Region over a one-year period. This data was analyzed and compared with information from the Known Locations Working Group to identify areas of alignment or gaps and create a combined list. York Regional Police also reviewed and provided input into the Safety Plan.

Ontario Works offices throughout York Region supported the count by putting up I Count posters and/or running videos at their offices. Ontario Works staff were also deployed as leads for survey teams because of their experience working with vulnerable populations.

I Count worked with local municipal partners to raise awareness of homelessness and the count by placing posters and/or videos in municipal sites such as town offices, community centres and libraries.

Members from Paramedic Services joined outdoor survey teams to offer health care assessments to the most vulnerable people living outdoors as needed.

Finally, 150 citizens and 88 regional staff volunteered their time and energy to make I Count a success.

Appendix B: Communication strategy

Comprehensive communication plan builds awareness of homelessness in York Region and encourages participation in I Count

The communication plan had three main goals:

- To encourage people who are homeless in York Region to take part in the Count
- To encourage support for the Count, including the recruitment of volunteers
- To build awareness of homelessness in York Region

A marketing package was created using digital and print materials such as posters; graphics for web, print, social media and digital monitors; and pre-written messaging for social media, websites, resident and staff e-newsletters. A number of advertising channels were also used, including: transit shelter and on-board bus ads; local newspaper ads; Germ-go hand sanitizer stations ads in all three York Region hospital entrances, Kijiji ads (rental searches) and Facebook ads.

A media and social media strategy was developed to create awareness and understanding of homelessness. Local media was engaged in the weeks leading up to the count to help recruit volunteers and create an awareness of I Count. YouTube, Facebook, Twitter, LinkedIn and Instagram were used to deploy messages, photos, videos and polls to solicit volunteers and spread awareness about the count, driving traffic to the website. I Count volunteers were encouraged to use #icountYR to share photos and experiences on social media. These messages and photos were curated and displayed on york.ca/icount. Videos based on actual scenarios of residents experiencing homelessness were viewed over 116,000 times.

These strategies helped communicate the I Count message and contribute to the success of the count's key goals.

Products developed for the 2018 count will be reused in future counts.

Appendix C: Methodology

Methodology

The methodology used for I Count was informed by national and provincial enumeration guidelines, input from an internal Technical Advisory Group, and external community stakeholders such as the People with Lived Experience Working Group, and the Known Locations Working Group. The Region chose to conduct a joint Point-in-Time Count and Registry Week to connect with as many people experiencing homelessness as possible.

Point-in-Time Count

A Point-in-time count is a snapshot of a number of people experiencing homelessness over a single 24-hour period, focusing on 'sheltered' and 'unsheltered' homelessness. During I Count, the Point-in-Time count was April 17. Registry week took place from April 17 to 20. During Registry Week, respondents who were homeless on the 17 were included in the Point-in-Time count.

Sheltered homelessness

The Region collected administrative data (occupancy totals) from homeless emergency housing facilities, Violence Against Women (VAW shelters), transitional housing, and second-stage housing units to determine the total number of people experiencing homelessness on April 17, 2018. Agency data captures individuals who may have been at a homeless facility but were unable or unwilling to participate in the survey.

Trained staff and volunteer teams also conducted surveys with anyone in a homeless facility who consented to participate. Staff of VAW shelters conducted confidential surveys with their clients.

Unsheltered homelessness

A working group of front-line staff who work with individuals experiencing homelessness across York Region was formed to identify known locations of people sleeping rough or outdoors. This included staff across organizations in York Region, and consultations with York Regional Police, Paramedic Services, Forestry, Conservation Authorities, and Ontario Works. Specialized survey teams visited 44 known locations to connect with people living outdoors, add them to the head count, and invite them to participate in the survey.

On April 17, I Count used the federal government's "tally sheet" (refer to Appendix F). A tally sheet kept track of all people approached by survey teams with the homeless screening questions on the survey, regardless of whether the person was homeless or not. On Tuesday, the tally sheet also kept track of people who were observed to be homeless. Individuals believed to be homeless but who were sleeping or declined to participate were recorded on the tally sheet by volunteers and results were analyzed by a data team who removed duplications. Survey staff and volunteers were instructed that exhibiting odd behaviours/mental health concerns, e.g. talking to self, were not necessarily indicators of homelessness. Homelessness could include someone with a sleeping bag, carrying many belongings with them, or sleeping outside on a bench.

Appendix C: Methodology

Point-in-Time survey questions

The I Count surveys included mandatory questions provided by the Province of Ontario and the Government of Canada to be asked specifically during a Point-in-Time count (refer to Appendix E). The questions asked whether the survey respondent was experiencing homelessness, and collected demographic data and information on service needs. Data points from the Point-in-Time survey, without individual names, were forwarded to the federal and provincial governments to support the provincial and national picture of homelessness.

Registry Week

The purpose of a registry week is to develop actionable data on every person experiencing homelessness in a community by collecting individual names and understanding people's level of vulnerability through an assessment tool. Registry Week uses the same survey questions as the Point-in-Time count and also asks additional questions to measure the level of client need using a Vulnerability Index – Service Prioritization Decision Assistance Tool (VI-SPDAT) (refer to Appendix E). The VI-SPDAT is a pre-screening tool that allows workers to identify residents that have the highest level of vulnerability (acuity score) and who require assistance most urgently. The VI-SPDAT also identifies the level of support that best suit the residents' needs. Three versions of the VI-SPDAT were used during I Count; one for adults 27 years of age and older, one for youth between 16 to 26 years of age, and one for families. The VI-SPDAT has become the tool of choice for many communities as it is a valid, reliable, person-centered tool informed by people with lived experience of homelessness. It combines the strength of a prescreening tool that covers medical risk factors with social risk factors, making it an effective standardized tool.

Registry Weeks have been held in multiple communities across Canada to connect with individuals experiencing homelessness and supporting them to keep and maintain housing.

I Count: A combined Point-in-Time count and Registry Week

The Point-in-Time count on April 17 kicked off registry week which took place from April 17 to 20. The federal and provincial mandatory Point-in-Time questions were combined with the VI-SPDAT to form the I Count survey. The VI-SPDAT collected names that formed The Region's first By Name List and gathered respondents' acuity scores in order to match residents to the right services and supports.

Extending the length of time to survey people experiencing homelessness allowed trained outdoor survey teams to visit certain unsheltered locations more than once (if the respondent was not found on April 17), and to visit any new known locations that may have emerged after April 17.

Extending I Count to four days also allowed volunteers to visit indoor program sites that did not operate on April 17 (e.g. some meal programs, food banks, etc.) increasing the chance of connecting with more residents. Volunteer teams also visited some of the same indoor program sites several times during the week until a saturation point was reached, and people were approached more than once. Volunteer teams also visited the same site on different days because the frequency of client visits to some sites is restricted to once a week, such as food banks, assuring that new individuals would be available.

Hidden Homelessness

The Provincial Enumeration Guidelines state that "many people experiencing homelessness stay with relatives, friends, acquaintances, neighbours or strangers because they do not have a permanent home. They are considered 'hidden' because they are not visible in the community as experiencing homelessness and may not

use services available to people experiencing homelessness even though they do not have a place to call home. As people experiencing hidden homelessness are difficult to identify, current enumeration methods will likely not reflect the full scope of homelessness in a community" ²⁶. Methods to connect with people experiencing hidden homelessness are magnet events and conducting surveys by phone.

Magnet Events

A magnet event is a strategy designed to attract a specific target population (e.g., people experiencing hidden homelessness) to a planned time and location. Youth in York Region who couch surf might be missed during a traditional unsheltered and sheltered count. As such, two magnet events were held in two youth facilities (one in a northern location and one in a southern location) for two-hour periods during I Count. The magnet events offered free meals, haircuts, recreation activities and resources to housing and homelessness services in York Region, and an opportunity for youth to have their say about homelessness through a videotaped 'Speaker's Corner'.

Phone Line

Respondents could also complete the survey over the phone by dialing a toll-free number. This phone line was accessible at designated times from April 17 to 20, and offered another way to reach people experiencing homelessness, particularly those experiencing hidden homelessness.

Survey Incentives

As described, the I Count survey collected names, contained mandatory provincial and federal questions, and was followed by a VI-SPDAT. Participation in the combined Point-in-Time/registry week survey was voluntary and participants could skip any question(s) and/or stop at any time. Participants could provide verbal or written consent, and consent could be withdrawn at any time during or after the survey. Respondents aged 16 and older could participate with consent.

After completing the survey, respondents were given their choice of a \$10 gift card to Tim Hortons, President's Choice or Walmart. Respondents were also given a care package that contained warm socks, granola bars, a toothbrush, lip balm, hand sanitizer, identification holder, toque, information on emergency housing and homelessness services in York Region, and a booklet about living in York Region on a low income. The materials in the care packages were decided in consultation with the Lived Experience Working Group. Respondents who completed the survey by phone made arrangements to pick up their gift card and care package at a time and location that was convenient for them.

Appendix C: Methodology 35

Appendix D: Training

Volunteer and staff training

A total of 150 citizen volunteers and 88 regional staff were trained to support three field offices during I Count or conduct surveys with people experiencing homelessness. Survey training sessions were mandatory. The Region held four in-person training sessions (two were cancelled because of an ice storm) and an on-line make-up session.

Survey training included an overview of the I Count initiative, survey and consent form. It also taught staff and volunteers how to approach individuals experiencing homelessness, how to tally, and how to maintain safety. All survey volunteers were instructed to approach everyone they encountered, whether or not they appeared homeless, to determine their housing status/eligibility for the survey. Training also provided staff and volunteers with hands-on experience conducting surveys electronically (through iPads).

Safety Plan

I Count adapted the City of Toronto's Point-in-Time Count 2013 Safety Plan to reflect the York Region context, with additional input from York Regional Police Major Incident Management Department. The safety plan was reviewed by representatives from The Region's Health and Safety and Human Resources departments. The purpose of the safety plan was to outline roles and responsibilities and provide a framework to protect the health, safety, and welfare of staff, volunteers and participants.

The mandatory training sessions reviewed occupational health and safety risks, unusual situations, how to safely respond to odd behaviours, being aware of surroundings and problem-solving potentially tricky situations. All volunteers were placed in teams of two or more with at least one person in each team required to have a cell phone for safety. Volunteer teams were tracked before, during, and after each shift. To protect safety and sensitivity, staff and leads with experience working with vulnerable populations were partnered with volunteers. Teams were also matched to appropriate shift locations, either indoors or outdoors. All volunteers were given an identifying lanyard with the headquarters telephone number in case of questions or concerns.

An officer from the York Regional Police Major Incident Management department also volunteered his time at headquarters to respond to any incidents. There were no major incidents or emergencies during I Count.

I Count Departmental Emergency Operations Centre

The administrative and logistical base for all staff and survey volunteers included field offices, these were structured using an Incident Management System framework which provides standardized organizational structures and functions for use at all levels of emergency response. The main field office was located in Aurora with two satellite locations in Sutton and Richmond Hill. A site lead at each location helped oversee four key responsibilities including:

- 1. Volunteer administration: Volunteer greeting, sign in/out, volunteer debrief, incident reporting
- 2. Logistics: Tracking material resources and inventory
- 3. Operations: Managing volunteers' site assignment, and a phone survey coordinator
- 4. Finance/Data: Managing potential IT issues and data support

During I Count, The Region set up a modified Department Emergency Operations Centre (DEOC) to address critical incidents, major events and media requests. The DEOC acted as a support to all sites as required and coordinated the collection and creation of daily Situation Reports and Briefing Notes.

Appendix D: Training 37

Appendix E: Point-in-Time count survey - Tuesday, April 17, 2018

	I٨	ITR	UD	HC.	TOR'	V (CRI	D٦
--	----	-----	-----------	-----	------	-----	-----	----

ello, my name is and I'm a volunteer for I Count's housing needs survey. We are conducting a survey to rovide better programs and services to people experiencing homelessness.									
 The survey takes about 15-20 minutes to complete overall. You can choose to skip any question or to stop the survey at any time. We'll be asking for names to try and provide the right level of support to different people. 									
 A. Have you answered this survey with a person wit [YES: Thank and tally] [NO: Go to B. Are you willing to participate in this survey? [YE C. Where are you staying tonight? 	B]								
a. □ DECLINE TO ANSWER b. □ SOMEONE ELSE'S PLACTORY -> ASK C1 AND C2 □ OWN APARTMENT/ HOUSE □ MOTEL/HOTEL -> ASK C2 □ HOSPITAL, JAIL, PRISON, REMAND CENTRE -> ASK C2 [END & TALLY] [ASK FOLLOW-UP QUESTION C1 &/OR C2]	d. □ TRANSITIONAL SHELTER/HOUSING e. □ PUBLIC SPACE (E.G., SIDEWALK, PARK, FOREST, BUS SHELTER) f. □ VEHICLE (CAR, VAN, RV, TRUCK) g. □ MAKESHIFT SHELTER, TENT OR SHACK h. □ ABANDONED/VACANT BUILDING i. □ OTHER UNSHELTERED LOCATION j. □ RESPONDENT DOESN'T KNOW [LIKELY HOMELESS]								

C1: Can you stay there as long as you want or is this a temporary situation?

a.	☐ AS LONG AS THEY WANT [THANK & TALLY - NOTE C
	RESPONSE ON TALLY]
b.	☐ TEMPORARY ->ASK C2
C.	□ DON'T KNOW ->ASK C2
d.	☐ DECLINE [THANK & TALLY - NOTE C RESPONSE ON TALLY]

C2: Do you have your own house or apartment you can safely return to?

- a.

 YES [THANK & TALLY NOTE C RESPONSE ON] TALLY] b. □ NO [CONTINUE – GO TO SCREEN IN]
- ☐ DON'T KNOW [CONTINUE GO TO SCREEN IN]
- d. \square DECLINE [THANK & TALLY NOTE C RESPONSE ON TALLY]

C	\boldsymbol{c}	D	П		۱	I	١	
יכ	L	n	ᆫ	ы	N	ı	N	ı

"Thank you for taking part in the survey. Please note that you will receive a thank you package and \$10 gift card as a thank you for your participation."

\cap	N	2	F	N	П

To Surveyor – obtain consent (yellow paper) from the respondent (refer to Appendix H).
Consent obtained: Y or N
Enter consent # here:

	Ph	one #			Role ☐ Lead ☐ Surve	yor			
rvey Location, e.g. building	ı, park, neaı	rest intersection	on						
GIN SURVEY									
sic Information									
First Name	Nickna	ame		Las	t Name				
What family members are sta	ying with you	utonight? [Ind	icate initi	als and age	for adults.	Check all th	at apply]		
What family members are stay NONE PARTNER - [PARTNER'S FI				OTHER ADU	for adults. JLT – [OTHE	Check all th R ADULT'S FI	at apply] RST AND LA	AST INITIA	
		T INITIAL, AND A	AGE]	OTHER ADU AND AGE] DECLINE TO	JLT — [OTHE) Answer	R ADULT'S FI	RST AND LA		
□ NONE	IRST AND LAS		AGE]	OTHER ADU AND AGE]	JLT – [OTHE	Check all th R ADULT'S FI	at apply] RST AND LA 7	AST INITIA	
□ NONE □ PARTNER - [PARTNER'S FI □ CHILD(REN)/DEPENDENT(SET) [indicate gender and]	IRST AND LAS	T INITIAL, AND A	AGE]	OTHER ADU AND AGE] DECLINE TO	JLT — [OTHE) Answer	R ADULT'S FI	RST AND LA		
□ NONE □ PARTNER - [PARTNER'S FI □ CHILD(REN)/DEPENDENT(IRST AND LAS	T INITIAL, AND A	AGE]	OTHER ADU AND AGE] DECLINE TO	JLT — [OTHE) Answer	R ADULT'S FI	RST AND LA		
□ NONE □ PARTNER - [PARTNER'S FI □ CHILD(REN)/DEPENDENT(SET) [indicate gender and]	IRST AND LAS (S) ENDER	T INITIAL, AND A	AGE]	OTHER ADU AND AGE] DECLINE TO	JLT — [OTHE) Answer	R ADULT'S FI	RST AND LA		
□ NONE □ PARTNER - [PARTNER'S FI □ CHILD(REN)/DEPENDENT(SET) [indicate gender and]	IRST AND LAS (S) ENDER	T INITIAL, AND A	AGE]	OTHER ADU AND AGE] DECLINE TO	JLT — [OTHE) Answer	R ADULT'S FI	RST AND LA		
□ NONE □ PARTNER - [PARTNER'S FI □ CHILD(REN)/DEPENDENT(SET) [indicate gender and]	IRST AND LAS (S) 1 ENDER AGE	T INITIAL, AND A	AGE]	OTHER ADU AND AGE] DECLINE TO	JLT — [OTHE) Answer	R ADULT'S FI	RST AND LA		
□ NONE □ PARTNER - [PARTNER'S FI □ CHILD(REN)/DEPENDENT(! [indicate gender and age for each]	IRST AND LAS (S) 1 ENDER AGE	T INITIAL, AND A	AGE]	OTHER ADU AND AGE] DECLINE TO	JLT — [OTHE D ANSWER 5	6	RST AND LA	8	
NONE PARTNER - [PARTNER'S FI CHILD(REN)/DEPENDENT() [indicate gender and age for each] How old are you? [If unsure, a	IRST AND LAS (S) 1 ENDER AGE	T INITIAL, AND A	AGE]3	OTHER ADU AND AGE] DECLINE TO	JLT — [OTHE D ANSWER 5	6	7 7	8	
NONE PARTNER - [PARTNER'S FI CHILD(REN)/DEPENDENT() [indicate gender and age for each] How old are you? [If unsure, a	IRST AND LAS (S) 1 ENDER AGE AGE	T INITIAL, AND A	AGE] 3	OTHER ADU AND AGE] DECLINE TO 4 DON'T KNO	DANSWER 5	6 O DE	7 7	NSWER 8	
□ NONE □ PARTNER - [PARTNER'S FI □ CHILD(REN)/DEPENDENT(! [indicate gender and age for each] How old are you? [If unsure, a	IRST AND LAS (S) 1 ENDER AGE AGE	T INITIAL, AND A	AGE] 3	OTHER ADU AND AGE] DECLINE TO 4 DON'T KNO	DANSWER 5	6 O DE	7 7	NSWER 8	
NONE PARTNER - [PARTNER'S FI CHILD(REN)/DEPENDENT() [indicate gender and age for each] How old are you? [If unsure, a	IRST AND LAS (S) ENDER AGE AGE lessness" meeets, or living	T INITIAL, AND A	AGE] 3	OTHER ADU AND AGE] DECLINE TO 4 DON'T KNO	DANSWER 5	6 O DE	7 7	NSWER 8	

C	o LENGTI	·	DAYS WEEKS MONTHS	0	DON'T KNOW	0	DECLINE TO ANSWER
ln t	otal baw	many different tim	os havo vou ovnorionso	d hamalass	ages guar the DAST	/EAD2 [Day	rt octimate l
			<u>es</u> have you experience [Includes this time]				DECLINE TO ANSWER
Bel			y shelter in the past ye Youth Shelter, Inn Fron			ny others?	
Kii na	ng, Markh nmes of colo LENGTI ALWAY DON'T	am, Newmarket, R mmunities in York H DAYS / WEEKS 'S BEEN HERE KNOW	k Region? Municipalitie chmond Hill, Vaughan, Region, refer to "List of / MONTHS / YEARS>	and Whitch Community Where d O COM OR CO	urch-Stouffville. (Su Names" in your sur id you live before MUNITY DUNTRY	rveyor pro vey packa you came	mpt if needed: For ge.) here? PROVINCE
L	l you come	E TO ANSWER to Canada as an i	S	fugee claim	INE TO ANSWER ant? J have you been in C	anada?	
0 0	YES, RE NO DON'T I	FUGEE CLAIMANT		OR DA	TH: DAY ATE:/ I KNOW NE TO ANSWER	YS WEEKS _/ D	MONTHS YEARS PAY / MONTH / YEAR
	etis, and In YES NO DON'T I	uit. [If yes, please f	do you have Indigenou ollow-up to specify.] > <u>If YE</u>	S: 0 0 0	This includes First N CHIPPEWAS OF GEO FIRST NATIONS (with INUIT MÉTIS HAVE INDIGENOUS A AME OF GROUP)	RGINA ISLA h or withou ANCESTRY	ND t status)
	ve you eve leck all tha		the Canadian Military	or RCMP? (I	Military includes Car	nadian Na	vy, Army, or Air Force).
0			o NO	0	DON'T KNOW	0	DECLINE TO ANSWER

In total, how <u>much time</u> have you been homeless over the PAST YEAR? [Best estimate.]

11.	What	gender do you iden	tify w	ith? [Sho	ow list.]						
	0	MALE / MAN	0	TRANS F	EMALE / TI				0		
	0	FEMALE / WOMAN	0		ALE / TRA			ron!	O	DON'T KN	
	0	TWO-SPIRIT	0	GENDER	QUEER/GE	NDEK IV	ION-CON	FUKI	MING 0	DECLINE	TO ANSWER
12	Ном	do you describe you	r covi	ıal oriont	tation for	ovamn	lo straig	ht c	nav Joshiana (Sk	now list Ch	nock all that apply 1
12.	HOW						ie straig	πι, <u>ς</u> ο		iow iist. Ci	o DON'T KNOW
	0 0	STRAIGHT/HETEROS GAY LESBIAN	EXUA		BISEXUAL TWO-SPIF QUESTIOI	RIT		0	INTERSEX NOT LISTED:		DECLINE TO ANSWER
13.		happened that caus sing" does not includ ILLNESS OR MEDICA	de ter	nporary						stays.]	. Check all that apply.
		ADDICTION OR SUBS							CONFLICT WITH:		
		JOB LOSS									
		UNABLE TO PAY REN			GE						TMENT PROGRAM
		UNSAFE HOUSING CO EXPERIENCED ABUSE			GUARDIAN	V					
		EXPERIENCED ABUSE				•			DECLINE TO ANS	SWER	
14.	What	are your sources of EMPLOYMENT INFORMAL/SELF-EM BOTTLE RETURNS, PA EMPLOYMENT INSUI WELFARE/SOCIAL AS (ONTARIO WORKS)	PLOY ANHA RANC	MENT (E.C NDLING) E	G.,	DISAB WSIB, SENIC GST R CHILD	BILITY BEI ETC) PRS BENE EFUND AND FA	NEFIT FITS MILY	r] (E.G., ODSP, CPP (E.G., CPP/OAS/G TAX BENEFITS IILY/FRIENDS		OTHER SOURCE: NO INCOME DECLINE TO ANSWER
15.	Have	you ever been in fos	ter c	are and/	or a group	home	?				
		YES		IF YES, H LENGTH	OW LONG OF TIME SI	AGO W. NCE LEA	AS THAT	STEI	FERS TO THE R CARE OR A		
		NO DON'T KNOW									
		DECLINE TO ANSWE	2								
16.	Africa	le may identify as be	elongi eople	e may ide	entify as A	sian oi	South A	Asiar	n and other peop		identify as Black or entify as white. What
		ABORIGINAL OR IND			- /	<u> </u>			BLACK OR AFRIC	AN CANAD	IAN
		ARAB	F 1/0'	DEAN' 145		c \			FILIPINO	TINI ANAERIA	- A N I
		ASIAN (E.G., CHINES SOUTH-EAST ASIAN							HISPANIC OR LA WHITE (E.G., EU		
		MALAYSIAN, LAOTIA			ILJL, CAIVID	JUIAN,	Ī				
		,	•	-					DON'T KNOW	,	

	□ SOUTH ASIAN (E.G., EAST IN ETC.) □ WEST ASIAN (E.G., IRANIAN,	DIAN, PAKISTANI, SRI LANKAN, AFGHAN, ETC.)	□ DECLINE TO ANSWER	
	n what language do you feel be	NO PREFERENCE NEITHER (please specify)		DN'T KNOW ECLINE TO ANSWER
10. 1	Chronic/Acute Medical Condition YES NO DON'T KNOW DECLINE TO ANSWER	Physical Disability Physical Disability NO DON'T KNOW DECLINE TO ANSWER	Addiction YES NO DON'T KNOW DECLINE TO ANSWER	Mental Health Issue YES NO DON'T KNOW DECLINE TO ANSWER
19.	b. NO [Follow instruction of the content of the c	n F-VI-SPDAT for Families - pa	age 19]	ed?
20.			ge]	

VI-SPDAT FOR SINGLE ADULTS (Do not change the order or wording of these questions) (scored)

A. History of Housing and Homelessness

1.	Where do	you sleep most frequently? (c	heck one	e)				
0	Shelters	 Couch Surfing 	0	Outdoors	0	Other:		o Refused
2.	How long	has it been since you lived in	permane	ent stable ho	using?		yrs/mo/d	Refused

B. Risks

3.	In the past six months, how many times have you							
	a. Received health care at an emergency department/room?							
	b. Taken an ambulance to the hospital?			Refused				
	c. Been hospitalized as an inpatient?			Refused				
	d. Used a crisis service, including sexual assault crisis, mental health crisis, family/intimate violence, distress centers and suicide prevention hotlines?							
	e. Talked to police because you witnessed a crime, were the victim of a crime, or the alleged perper of a crime or because the police told you that you must move along?		Refused					
	f. Stayed one or more nights in a holding cell, jail or prison, whether that was a short-term stay lik drunk tank, a longer stay for a more serious offence, or anything in between?		Refused					
4.	Have you been attacked or beaten up since you've become homeless?	Υ	N	Refused				
5.	Have you threatened to or tried to harm yourself or anyone else in the last year?	Υ	N	Refused				
6.	6. Do you have any legal stuff going on right now that may result in you being locked up, having to pay fines, or that make it more difficult to rent a place to live?							
7.	. Does anybody force or trick you to do things that you do not want to do? Y N							
8.								

C. Socialization and Daily Functioning

9.	Is there any person, past landlord, business, bookie, dealer, or government group like the CRA that thinks you owe them money?	Y	N	Refused
10	O. Do you have planned activities, other than just surviving, that make you feel happy and fulfilled?	Υ	N	Refused

11. Are you currently able to take care of basic needs like bathing, changing clothes, using a restroom, getting food and clean water and other things like that?	Y	N	Refused
12. Is your current homelessness in any way caused by a relationship that broke down, an unhealthy or abusive relationship, or because family or friends caused you to become evicted?	Y	N	Refused

D. Wellness

13.	Have you ever had to leave an apartment, shelter program, or other place you were staying because of your physical health?	Υ	N	Refused
14.	4. Do you have any chronic health issues with your liver, kidneys, stomach, lungs or heart?		N	Refused
15.	5. Do you have any physical disabilities that would limit the type of housing you could access, or would make it hard to live independently because you'd need help?		N	Refused
16.	When you are sick or not feeling well, do you avoid getting help?	Υ	N	Refused
17.	FOR FEMALE RESPONDENTS ONLY: Are you currently pregnant?	Y	N	N/A or Refused
18.	Has your drinking or drug use led you to being kicked out of an apartment or program where you were staying in the past?	Υ	N	Refused
19.	Will drinking or drug use make it difficult for you to stay housed or afford your housing?	Υ	N	Refused
20.	0. Have you ever had trouble maintaining your housing, or been kicked out of an apartment, shelter program or other place you were staying, because of:			ace you were
	a. A mental health issue or concern?	Υ	N	Refused
	b. A past head injury?	Υ	N	Refused
	c. A learning disability, developmental disability, or other impairment?	Υ	N	Refused
21.	Do you have any mental health or brain issues that would make it hard for you to live independently because you'd need help?	Y	N	Refused
22.	Are there any medications that a doctor said you should be taking that, for whatever reason, you are not taking?	Y	N	Refused
23.	Are there any medications like painkillers that you don't take the way the doctor prescribed or where you sell the medication?	Y	N	Refused
24.	YES OR NO: Has your current period of homelessness been caused by an experience of emotional, physical, psychological, sexual, or other type of abuse, or by any other trauma you have experienced?	Y	N	Refused

Follow-Up Questions

On a regular day, where is it easiest to find you and what time of day is easiest to	Place:
--	--------

do so?	Time: or Morning/Afternoon/Evening/Night
Is there a phone number and/or email where someone can safely get in touch with you or leave you a message?	phone: (::

Thank you for taking part in our survey.

TAY-VI-SPDAT FOR YOUTH (Do not change the order or wording of these questions) (scored)

A. History of Housing and Homelessness

1. Where do you sleep most frequently? (check one)	☐ Shelters ☐ Couch Surfing ☐ Outdoors ☐ Other (specify):_☐ Refused	
2. How long has it been since you lived in permanent stable housing?	yrs/mo/d	Refused

B. Risks

3. In the pas	t six months, how many times have you			
a. Received health care at an emergency department/room?				Refused
b.	Taken an ambulance to the hospital?			Refused
C.	Been hospitalized as an inpatient?			Refused
d. Used a crisis service, including sexual assault crisis, mental health crisis, family/intimate violence, distress centers and suicide prevention hotlines?				Refused
e. Talked to police because you witnessed a crime, were the victim of a crime, or the alleged perpetrator of a crime or because the police told you that you must move along?				Refused
f. Stayed one or more nights in a holding cell, jail or prison or juvenile detention, whether that was a short-term stay like the drunk tank, a longer stay for a more serious offence, or anything in between?				Refused
4. Have you	been attacked or beaten up since you've become homeless?	Υ	N	Refused
5. Have you	threatened to or tried to harm yourself or anyone else in the last year?	Υ	N	Refused
	ove any legal stuff going on right now that may result in you being locked up, by fines, or that make it more difficult to rent a place to live?	Y	N	Refused
7. Were you ever incarcerated when younger than age 18?				Refused
8. Does anybody force or trick you to do things that you do not want to do? Y			N	Refused
9. Do you ever do things that may be considered to be risky like exchange sex for money, run drugs for someone, have unprotected sex with someone you don't know, share a needle, or anything like that?				Refused

C. Socialization and Daily Functioning

10. Is there any person, past land CRA that thinks you owe them me	ord, business, bookie, dealer, or government group like the oney?	Y	N	Refused
11. Do you have planned activities, fulfilled?	11. Do you have planned activities, other than just surviving, that make you feel happy and fulfilled?			Refused
12. Are you currently able to take care of basic needs like bathing, changing clothes, using a restroom, getting food and clean water and other things like that?				
13. Is your current lack of stable housing				
a. Becauseyou ran aw home?	ay from your family home, a group home or a foster	Y	N	Refused
b. Because of a differe guardians or caregiv	nce in religious or cultural beliefs from your parents, ers?	Y	N	Refused
c. Because your famil	y or friends caused you to become homeless?	Υ	N	Refused
d. Because of conflicts	over gender identity or sexual orientation?	Υ	N	Refused
e. Because of violence	e at home between family members?	Υ	N	Refused
f. Because of an unho elsewhere?	ealthy or abusive relationship, at home or	Υ	N	Refused

D. Wellness

14. Have you ever had to leave an apartment, shelter program, or other place you were staying because of your physical health?	Υ	N	Refused
15. Do you have any chronic health issues with your liver, kidneys, stomach, lungs or heart?		N	Refused
16. Do you have any physical disabilities that would limit the type of housing you could access, or would make it hard to live independently because you'd need help?	Υ	N	Refused
17. When you are sick or not feeling well, do you avoid getting help?	Υ	N	Refused
18. Are you currently pregnant, have you ever been pregnant or have you ever gotten someone pregnant?	Υ	N	N/A or Refused
19. Has your drinking or drug use led you to being kicked out of an apartment or program where you were staying in the past?	Υ	N	Refused
20. Will drinking or drug use make it difficult for you to stay housed or afford your housing?		N	Refused
21. If you've ever used marijuana, did you ever try it at age 12 or younger?	Υ	N	Refused
22. Have you ever had trouble maintaining your housing, or been kicked out of an apartment, shelter program or other place you were staying, because of:			
a. mental health issue or concern?	Υ	N	Refused
b. a past head injury?	Υ	N	Refused
c. A learning disability, developmental disability, or other impairment?	Υ	N	Refused
	1		i .

23. Do you have any mental health or brain issues that would make it hard for you to live independently because you'd need help?	Y	N	Refused
24. Are there any medications that a doctor said you should be taking that, for whatever reason, you are not taking?	Y	N	Refused
25. Are there any medications like painkillers that you don't take the way the doctor prescribed or where you sell the medication?	Y	N	Refused

Follow-Up Questions

On a regular day, where is it easiest to find you and what time of day is easiest to do so?	place: time:: or Morning/Afternoon/Evening/Night
Is there a phone number and/or email where someone can safely get in touch with you or leave you a message?	phone: () email:

Thank you for taking part in our survey.

F-VI-SPDAT FOR FAMILIES (Do not change the order or wording of these questions) (scored)

Basic Information

SPOUSE/PARENT 2	☐ No second parent currer	ntly part of the household	
	First Name	Nickname	Last Name
SPOUS	AGE:		DOB:
	Consent to Participate	Yes	No

Children

1.	How many children under the age of 18 are currently with you?			Refused
2.	How many children under the age of 18 are not currently with your family, but you have reason to believe they will be joining you when you get housed?			Refused
3.	IF HOUSEHOLD INCLUDES A FEMALE: Is any member of the family currently pregnant?	Y	N	Refused
4.	Please provide a list of children's names and ages:			
Firs	t Name Last Name			

A. History of Housing and Homelessness

5.	Where do you and your family sleep most frequently? (check one)	☐ Shelters ☐ Couch Surfing ☐ Outdoors ☐ Other (specify): ☐ Refused	
6.	How long has it been since you and your family lived in permanent		Refused
	stable housing?		

B. Risks

7.	7. In the past six months, how many times have you or anyone in your family								
	a.	Received health care at an emergency department/room?			Refused				
	b.	Taken an ambulance to the hospital?			Refused				
	C.	Been hospitalized as an inpatient?			Refused				
	d.	Used a crisis service, including sexual assault crisis, mental health crisis, family/intimate violence, distress centers and suicide prevention hotlines?			Refused				
	e.	Talked to police because they witnessed a crime, were the victim of a crime, or talleged perpetrator of a crime or because the police told them that they must malong?			Refused				
	f.	Stayed one or more nights in a holding cell, jail or prison, whether that was a sh term stay like the drunk tank, a longer stay for a more serious offence, or anyth between?			Refused				
8.	Hav	e you or anyone in your family been attacked or beaten up since they've	Υ	N	Refused				
	bed	come homeless?							
9.	Hav	e you or anyone in your family threatened to or tried to harm themself or	Υ	N	Refused				
	any	one else in the last year?							
10.	Do	you or anyone in your family have any legal stuff going on right now that	N	Refused					
	ma	ay result in them being locked up, having to pay fines, or that make it more							
	dif	ficult to rent a place to live?							
			<u> </u>						

11.	Does anybody force or trick you or anyone in your family to do things that you	Υ	N	Refused
	do not want to do?			
12.	Do you or anyone in your family ever do things that may be considered to be	Υ	N	Refused
	risky like exchange sex for money, run drugs for someone, have unprotected			
	sex with someone they don't know, share a needle, or anything like that?			

C. Socialization and Daily Functioning

13. Is there any person, past landlord, business, bookie, dealer, or government group like the CRA that thinks you or anyone in your family owe them	Y	N	Refused
money?			
14. Does everyone in your family have planned activities, other than just surviving, that make them feel happy and fulfilled?	Y	N	Refused
15. Is everyone in your family currently able to take care of basic needs like bathing, changing clothes, using a restroom, getting food and clean water and other things like that?	Y	N	Refused
16. Is your family's current homelessness in any way caused by a relationship that broke down, an unhealthy or abusive relationship, or because other family or friends caused your family to become evicted?	Y	N	Refused

D. Wellness

17. Has your family ever had to leave an apartment, shelter program, or other lace you were staying because of the physical health of you or anyone in your family?	Y	N	Refused
18. Do you or anyone in your family have any chronic health issues with your liver, kidneys, stomach, lungs or heart?	Y	N	Refused
19. Does anyone in your family have any physical disabilities that would limit the type of housing you could access, or would make it hard to live independently because you'd need help?	Y	N	Refused

20.	When someone in your family is sick or not feeling well, does your family avoid getting medical help?	N	Refused	
21.	Has drinking or drug use by you or anyone in your family led your family to being kicked out of an apartment or program where you were staying in the past?	Y	N	Refused
22.	Will drinking or drug use make it difficult for your family to stay housed or afford your housing?	Y	N	Refused
23.	Has your family ever had trouble maintaining your housing, or been kicked out of ar place you were staying, because of:	n apartme	ent, shelt	er program or other
	a. A mental health issue or concern?	Y	N	Refused
	b. A past head injury?	Y	N	Refused
	c. A learning disability, developmental disability, or other impairment?	Y	N	Refused
24.	Do you or anyone in your family have any mental health or brain issues that would make it hard for your family to live independently because help would be needed?	Υ	N	Refused
25.	Does any single member of your household have a medical condition, mental health concerns, and experience with problematic substance use?	Y	N	N/A or Refused
26.	Are there any medications that a doctor said you or anyone in your family should be taking that, for whatever reason, they are not taking?	Y	N	Refused
27.	Are there any medications like painkillers that you or anyone in your family don't take the way the doctor prescribed or where they sell the medication?	Υ	N	Refused
28.	YES OR NO: Has your family's current period of homelessness been caused by an experience of emotional, physical, psychological, sexual, or other type of abuse, or by any other trauma you or anyone in your family have experienced?	Y	N	Refused

E. Family Unit

29. Are there any children that have been removed from the family by a child protection service within the last 180 days?	Y	N	Refused
30. Do you have any family legal issues that are being resolved in court or need to be resolved in court that would impact your housing or who may live within your housing?	Y	N	Refused
31. In the last 180 days have any children lived with family or friends because of your homelessness or housing situation?	Y	N	Refused
32. Has any child in the family experienced abuse or trauma in the last 180 days?	Y	N	Refused

33. IF THERE ARE SCHOOL-AGED CHILDREN: Do your children attend school more often than not each week?	Y	N	N/A or Refused
34. Have the members of your family changed in the last 180 days, due to things like divorce, your kids coming back to live with you, someone leaving for military service or incarceration, a relative moving in, or anything like that?	Y	N	Refused
35. Do you anticipate any other adults or children coming to live with you within the first 180 days of being housed?	Y	N	Refused
36. Do you have two or more planned activities each week as a family such as outings to the park, going to the library, visiting other family, watching a family movie, or anything like that?	Y	N	Refused
37. After school, or on weekends or days when there isn't school, is the total time children interaction with you or another responsible adult	en spend e	each day v	vhere there is no
a. 3 or more hours per day for children aged 13 or older?	Y	N	Refused
b. 2 or more hours per day for children aged 12 or younger?	Y	N	Refused
38. IF THERE ARE CHILDREN BOTH 12 AND UNDER & 13 AND OVER: Do your older kids spend 2 or more hours on a typical day helping their younger sibling(s) with things like getting ready for school, helping with homework, making them dinner, bathing them, or anything like that?	Y	N	N/A or Refused

Follow-Up Questions

On a regular day, where is it easiest to find you and what time of day is easiest to do so?	place: time:: or Morning/Afternoon/Evening/Night
Is there a phone number and/or email where someone can safely get in touch with you or leave you a message?	phone: () email:

Thank you for taking part in our survey.

Appendix F: Point-in-Time count tally sheet, Tuesday, April 17, 2018

Area (Route number or survey location):									
Time:to									
Team Lead Name:	Contact phone #:								

<u>Instructions</u>: For those who are not surveyed, please fill in the sheet below indicating the reason. For those who DECLINE or are OBSERVED only, but who are clearly homeless, please also indicate the reason you believe they are homeless (e.g., asleep outside with belongings). At the end of your shift, total the number of observed homeless individuals you encountered in the 'Totals' box on the bottom of the page.

For those who are surveyed, enter a checkmark for every survey completed. At the end of your shift, add up the checkmarks and enter the total into the 'Totals' box on the bottom of the page.

		Reason not Surveyed			son not Surveyed *Observed Homelessness		
#	Location (e.g., building, park, nearest intersection)	Declined*	Already Responded	Screened Out (Enter Response to C)	Observed*	Indicators of Homelessness [e.g. asleep outside with belongings, carrying pillow or bedding, etc.]	Surveyed (checkmark below)
1							
2							
3							
4							
5							
6							
7							
8							
9							
10							
11							
12							

13				
14				
15				
16				
17				
18				

TOTALS

TOTAL NUMBER OF OBSERVED HOMELESS INDIVIDUALS	
TOTAL NUMBER OF SURVEYS COMPLETED	

Appendix G: Registry week survey, April 18 to April 20, 2018

	IIIII OD	JCTORT JCRIFT
	and I'm a volunteer for and services to people experienc	I Count's housing needs survey. We are conducting a survey to ing homelessness.
·	oout 15-20 minutes to complete o	
 You can choose to s 	skip any question or to stop the su	irvey at any time.
■ We'll be asking for a	names to try and provide the righ	t level of support to different people.
	SC	REENING
D. Have you answered [YES: Thank and tally	this survey with a person with thi y] [NO: Go to B]	s name badge?
E. Are you willing to pa	articipate in this survey? [YES: Go	to C] [NO: Thank and tally]
C. On Wednesday: Whe	re did you stay last night?	
	, , ,	
On <u>Thursday</u> and <u>Frio</u>	<u>day</u> : Where did you stay the night	of Tuesday, April 17 th ?
k. DECLINE TO ANSWER	I. SOMEONE ELSE'S PLACE -> ASK C1 AND C2	m. □ EMERGENCY SHELTER, DOMESTIC VIOLENCE SHELTER n. □ TRANSITIONAL SHELTER/HOUSING
☐ OWN APARTMENT/	 □ MOTEL/HOTEL	O. ☐ PUBLIC SPACE (E.G., SIDEWALK, PARK, FOREST, BUS SHELTER)
HOUSE	-> ASK C2	p. ☐ VEHICLE (CAR, VAN, RV, TRUCK)
		q. □ MAKESHIFT SHELTER, TENT OR SHACK r. □ ABANDONED/VACANT BUILDING
	☐ HOSPITAL, JAIL, PRISON, REMAND CENTRE	s. OTHER UNSHELTERED LOCATION
	-> ASK C2	t. RESPONDENT DOESN'T KNOW [LIKELY HOMELESS]
[CONTINUE TO D]	[ASK FOLLOW-UP QUESTIONS	[CONTINUE TO D]
	C1 &/OR C2]	
	<u> </u>	

C1: Could you stay there temporary situation?	e as long as you want or was th	his a C2: Did you have your own house or apartment you can safely return to?
e. ☐ AS LONG AS THEY W f. ☐ TEMPORARY -> ASK g. ☐ DON'T KNOW -> AS h. ☐ DECLINE [ASK D]	CC2	e. □ YES [ASK D] f. □ NO [ASK D] g. □ DON'T KNOW [ASK D] h. □ DECLINE [ASK D]
D: Where are you staying	toniaht?	
a. DECLINE TO b	o. □ SOMEONE ELSE'S PLACE > ASK D1 AND D2	c. □ EMERGENCY SHELTER, DOMESTIC VIOLENCE SHELTER d. □ TRANSITIONAL SHELTER/HOUSING
OWN APARTMENT/ HOUSE ->	> ASK DT AND D2 □ MOTEL/HOTEL > ASK D2 □ HOSPITAL, JAIL, PRISON, REMAND CENTRE > ASK D2	d. ☐ TRANSTITIONAL SHELTER/HOUSING e. ☐ PUBLIC SPACE (E.G., SIDEWALK, PARK, FOREST, BUS SHELTER) f. ☐ VEHICLE (CAR, VAN, RV, TRUCK) g. ☐ MAKESHIFT SHELTER, TENT OR SHACK h. ☐ ABANDONED/VACANT BUILDING i. ☐ OTHER UNSHELTERED LOCATION j. ☐ RESPONDENT DOESN'T KNOW [LIKELY HOMELESS]
	OLLOW-UP QUESTIONS D1 /OR 2]	[CONTINUE – GO TO SCREEN IN]
D1: Can you stay there a temporary situation?	as long as you want or is this a	D2: Do you have your own house or apartment you can safely return to?
RESPONSE ON TALLY] b. TEMPORARY ->ASK c. DON'T KNOW ->ASK		a. YES [THANK & TALLY - NOTE D RESPONSE ON TALLY] b. NO [CONTINUE – GO TO SCREEN IN] c. DON'T KNOW [CONTINUE – GO TO SCREEN IN] d. DECLINE [THANK & TALLY - NOTE D RESPONSE ON TALLY]

SCREEN IN

"Thank you for taking part in the survey. Please note that you will receive a thank you package and \$10 gift card as a thank you for your participation."

CONSENT

To Surveyor – obtain consent (yellow paper) from the respondent
Consent obtained: Y or N
Enter consent # here:

		Phone #	#				Role □ Lead □ Surveye	or		
rvey Location, e.g., building,	ı, park, r	nearest ii	ntersectio	on						
GIN SURVEY										
sic Information										
First Name	Nic	kname				Last N	ame			
What family members are staged	ıying witl	h you ton	ight? [Ind	licate initi	als an OTHE	d age fo	or adults. Γ – [OTHER	Check all th	nat apply] RST AND LA	ST INIT
					OTHE AND	R ADULT AGE]	or adults. F – [OTHER	Check all th ADULT'S Fil	nat apply] RST AND LA	ST INITI
□ NONE	RST AND			GE]	OTHE AND	R ADULT AGE]	Γ – [OTHER	Check all th ADULT'S FII	nat apply] RST AND LA ———	
□ NONE □ PARTNER - [PARTNER'S FIF □ CHILD(REN)/DEPENDENT(S	RST AND	LAST INITI	AL, AND A	(GE)	OTHE AND	R ADULT AGE] NE TO A	T – [OTHER INSWER	ADULT'S FI	RST AND LA	ST INITI
 □ NONE □ PARTNER - [PARTNER'S FIF □ CHILD(REN)/DEPENDENT(S [indicate gender and 	RST AND 5) NDER	LAST INITI	AL, AND A	(GE)	OTHE AND	R ADULT AGE] NE TO A	T – [OTHER INSWER	ADULT'S FI	RST AND LA	
□ NONE □ PARTNER - [PARTNER'S FIF □ CHILD(REN)/DEPENDENT(S [indicate gender and age for each]	RST AND S) NDER AGE	LAST INITI	AL, AND A	(GE)	OTHE AND	R ADULT AGE] NE TO A	T – [OTHER INSWER	ADULT'S FI	RST AND LA	
 □ NONE □ PARTNER - [PARTNER'S FIF □ CHILD(REN)/DEPENDENT(S [indicate gender and 	RST AND S) NDER AGE	LAST INITI	AL, AND A	(GE)	OTHE AND DECLI	R ADULT AGE] NE TO A	NSWER 5	6	RST AND LA	8
□ NONE □ PARTNER - [PARTNER'S FIF □ CHILD(REN)/DEPENDENT(S [indicate gender and age for each] How old are you? [If unsure, as	RST AND S) NDER AGE sk for beseesses	st estima	te]	o hen you h	DON	R ADULT AGE] NE TO A 4	NSWER 5	6 O DE	7 7	NSWER
□ NONE □ PARTNER - [PARTNER'S FIF □ CHILD(REN)/DEPENDENT(S [indicate gender and age for each] How old are you? [If unsure, as □ AGE	RST AND S) NDER AGE sk for beseessness"	st estima means a	te] ny time wloorarily wi	ohen you heith others.	DON	R ADULT AGE] NE TO A 4	NSWER 5	6 O DE	7 7	NSWER

	iai, now <u>much time</u> n	•					
0	LENGTH	DAYS WE	EKS MONTHS	0	DON'T KNOW		DECLINE TO ANSWE
n tot	tal, how many <u>differe</u>	ant times have ve	u ovnorioncod l	homoloc	chass over the DA	CT VEAD2 [Box	st ostimato 1
			•				
0	NUMBER OF TIMES _	[INCIUGE	s this timej	0	DON I KNOW		DECLINE TO ANSWE
		1 1.		. -			
	you stayed in an em da's Place, 360 Kids,						
	YES	o NO	ercery min recent	<u> co.a.</u>	·		DECLINE TO ANSW
		- 110			2011 1 1111011		
	v long have you been g, Markham, Newma						
	nes of communities ir						
0	LENGTH DAYS	/ WEEKS / MONTHS / `					
0	ALWAYS BEEN HERE		100 min 100 mi		48 41 18 11 TV		DDOVINGE
0	DON'T KNOW DECLINE TO ANSWER	R		o CON	/IMUNITY COUNTRY		PROVINCE
	DECLINE TO ANSWER	· ·			LINE TO ANSWER		
oid y	ou come to Canada a YES, IMMIGRANT		-			in Canada?	
0	YES, REFUGEE		<u>If YES:</u>	HOW IOI	ig have you been	in Canada?	
0	YES, REFUGEE CLAIM		in the state of th	o LEN	GTH:	DAYS WEEKS	MONTHS YEARS
0	NO DON'T KNOW			OR E	OATE:/	/D	AY / MONTH / YEAR
0	DON'T KNOW DECLINE TO ANSWER	?			T KNOW		
	DECENTE TO ANSWER	\		o DEC	LINE TO ANSWER		
١٥ ٧/	ou identify as Indiger	agus ar da yau h	wa Indiganaus	ancoctry	2 This includes Ei	et Natione wi	th or without status
	s, and Inuit. [If yes, p			ancestry	! IIIIS IIICIUUES FII	St Mations Wi	in or without status
0	YES			0	CHIPPEWAS OF (GEORGINA ISLA	ND
0	NO			0		with or withou	t status)
0	DON'T KNOW	•		0			
	DECLINE TO ANSWER	1		0		IIS ANCESTRY	
0					NAME OF GROUP)_		
0				\ \ \			
0				(
0				· ·			
0							
0							
	you ever had any se	rvice in the Cana	dian Military or			Canadian Na	
ave	you ever had any se ck all that apply.]	rvice in the Cana	dian Military or			Canadian Na	
lave		rvice in the Cana	dian Military or			Canadian Na	

11.	What gender do you identify with? [Show list.]	
	MALE / MAN TRANS FEMALE / TRANS WOMAN	o NOT LISTED:
	o FEMALE / WOMAN o TRANS MALE / TRANS MAN	o DON'T KNOW
	• TWO-SPIRIT • GENDERQUEER/GENDER NON-CONFORMING	DECLINE TO ANSWER
12.	How do you describe your sexual orientation, for example straight, gay, lesbian	
	○ STRAIGHT/HETEROSEXUAL ○ BISEXUAL ○ QUEER	O DON'T KNOW
	O GAY O TWO-SPIRIT O INTERSEX	DECLINE TO ANSWER
	○ LESBIAN ○ QUESTIONING ○ NOT LISTED	υ.
13.	What happened that caused you to lose your housing most recently? [Do not re	
	"Housing" does not include temporary arrangements (e.g., couch surfing) or sh	
		WITH: PARENT / GUARDIAN
		WITH: SPOUSE / PARTNER
		ATED (JAIL OR PRISON)
		ZATION OR TREATMENT PROGRAM
	☐ UNSAFE HOUSING CONDITIONS ☐ OTHER REA ☐ EXPERIENCED ABUSE BY: PARENT / GUARDIAN ☐ DON'T KNO	
		OW O ANSWER
14.	What are your sources of income? [Read list and check all that apply] EMPLOYMENT	P, CPP-D, □ OTHER SOURCE:
	BOTTLE RETURNS, PANHANDLING) SENIORS BENEFITS (E.G., CPP/C	AS/GIS) - NO INCOME
	☐ EMPLOYMENT INSURANCE ☐ GST REFUND	DAS/GIS) NO INCOME DECLINE TO ANSWER
	☐ WELFARE/SOCIAL ASSISTANCE ☐ CHILD AND FAMILY TAX BENEF	
	(ONTARIO WORKS) MONEY FROM FAMILY/FRIEND	
15.	Have you ever been in foster care and/or a group home? YES	A

	African-Canadian, other people r			
	acial group do you identify with	, ,		lay identify as writte. What
'	BORIGINAL OR INDIGENOU	<u> </u>	□ BLACK OR AFRICAN C	ΛΝΛΡΙΛΝ
	☐ ARAB	,,,	☐ FILIPINO	ANADIAN
	☐ ASIAN (E.G., CHINESE, KORE	AN IAPANESE ETC)	☐ HISPANIC OR LATIN A	MERICAN
	□ SOUTH-EAST ASIAN (E.G., VII		☐ WHITE (E.G., EUROPE	
	MALAYSIAN, LAOTIAN, ETC.)		☐ OTHER (PLEASE SPECI	
		DIAN, PAKISTANI, SRI LANKAN,		•
	ETC.)		□ DECLINE TO ANSWER	
	☐ WEST ASIAN (E.G., IRANIAN,	AFGHAN, ETC.)		
17 ı	n what language do you feel be	st able to everess vourself?		
17. 1		• • •		
	o ENGLISH	o NO PREFERENCE	0	DON'T KNOW
	o FRENCH	 NEITHER (please specify 	y)	DECLINE TO ANSWER
18 . [Do you identify as having any of	the following?		
	Chronic/Acute Medical	Physical Disability	Addiction	Mental Health Issue
	Condition	Filysical Disability	Addiction	Wentai nealth issue
	Condition	□ YES	□ YES	□ YES
	□ YES	□ NO	□ NO	□ NO
	□ NO	☐ DON'T KNOW	□ DON'T KNOW	□ DON'T KNOW
	□ DON'T KNOW	☐ DECLINE TO ANSWER	☐ DECLINE TO ANSWER	☐ DECLINE TO ANSWER
	☐ DECLINE TO ANSWER			
10	A		916 1691.1	
19.	Are you currently with children	· ·	• •	ousea?
	- •	າ F-VI-SPDAT for Families - pa	age 40]	
	e. 🗆 NO [Follow instruction	on below]		
	f. DECLINE [use VI-SPD]	AT for single adults [next pa	ael	
		3	5 - 1	
20	Aro you 26 years ald ar your act)		
20.	Are you 26 years old or younger?			
	a. 🗆 YES [use TAY-VI-SPD	AT for Youth [page 37]		
	b. ☐ NO [use VI-SPDAT fo	r single adults [next page]		
		AT for single adults [next pa	ael	
		in is in great addite they be	J-1	

VI-SPDAT FOR SINGLE ADULTS (Do not change the order or wording of these questions) (scored)

A. History of Housing and Homelessness

1.	Where do y	ou sleep most frequently? (cl	heck one	e)				
0	Shelters	 Couch Surfing 	0	Outdoors	0	Other:		o Refused
2.	How long h	as it been since you lived in p	permane	ent stable ho	using?		yrs/mo/d	Refused

B. Risks

3.	In the past six months, how many times have you					
	a. Received health care at an emergency department/room?			Refused		
	b. Taken an ambulance to the hospital?			Refused		
	c. Been hospitalized as an inpatient?		Refused			
	d. Used a crisis service, including sexual assault crisis, mental health crisis, family/intimate violence distress centers and suicide prevention hotlines?		Refused			
	e. Talked to police because you witnessed a crime, were the victim of a crime, or the alleged perper of a crime or because the police told you that you must move along?	etrator		Refused		
	f. Stayed one or more nights in a holding cell, jail or prison, whether that was a short-term stay lik drunk tank, a longer stay for a more serious offence, or anything in between?	ce the		Refused		
4.	Have you been attacked or beaten up since you've become homeless?	Υ	N	Refused		
5.	Have you threatened to or tried to harm yourself or anyone else in the last year?	Υ	N	Refused		
6.	Do you have any legal stuff going on right now that may result in you being locked up, having to pay fines, or that make it more difficult to rent a place to live?	Υ	N	Refused		
7.	Does anybody force or trick you to do things that you do not want to do? Y N					
8.	Do you ever do things that may be considered to be risky like exchange sex for money, run drugs for someone, have unprotected sex with someone you don't know, share a needle, or anything like that?	Υ	N	Refused		

C. Socialization and Daily Functioning

9	Is there any person, past landlord, business, bookie, dealer, or government group like the CRA that thinks you owe them money?	Y	N	Refused
1	0. Do you have planned activities, other than just surviving, that make you feel happy and fulfilled?	Υ	N	Refused

11. Are you currently able to take care of basic needs like bathing, changing clothes, using a restroom, getting food and clean water and other things like that?	Υ	N	Refused
12. Is your current homelessness in any way caused by a relationship that broke down, an unhealthy or abusive relationship, or because family or friends caused you to become evicted?	Y	N	Refused

D. Wellness

13. Have you ever had to leave an apartment, shelter program, or other place you were staying because of your physical health?	Y	N	Refused
14. Do you have any chronic health issues with your liver, kidneys, stomach, lungs or heart?	Y	N	Refused
15. Do you have any physical disabilities that would limit the type of housing you could access, or would make it hard to live independently because you'd need help?	Y	N	Refused
16. When you are sick or not feeling well, do you avoid getting help?	Y	N	Refused
17. FOR FEMALE RESPONDENTS ONLY: Are you currently pregnant?	Y	N	N/A or Refused
18. Has your drinking or drug use led you to being kicked out of an apartment or program where you were staying in the past?	Y	N	Refused
19. Will drinking or drug use make it difficult for you to stay housed or afford your housing?	Υ	N	Refused
20. Have you ever had trouble maintaining your housing, or been kicked out of an apartment, shelter program or other place you were staying, because of:			
a. A mental health issue or concern?	Υ	N	Refused
b. A past head injury?	Y	N	Refused
c. A learning disability, developmental disability, or other impairment?	Y	N	Refused
21. Do you have any mental health or brain issues that would make it hard for you to live independently because you'd need help?	Y	N	Refused
22. Are there any medications that a doctor said you should be taking that, for whatever reason, you are not taking?	Y	N	Refused
23. Are there any medications like painkillers that you don't take the way the doctor prescribed or where you sell the medication?	Y	N	Refused
24. YES OR NO: Has your current period of homelessness been caused by an experience of emotional, physical, psychological, sexual, or other type of abuse, or by any other trauma you have experienced?	Y	N	Refused

Follow-Up Questions

On a regular day, where is it easiest to find you and what time of day is easiest to	Place:
--	--------

do so?	Time: or Morning/Afternoon/Evening/Night
Is there a phone number and/or email where someone can safely get in touch with you or leave you a message?	phone: ():email:

Thank you for taking part in our survey.

TAY-VI-SPDAT FOR YOUTH (Do not change the order or wording of these questions) (scored)

A. History of Housing and Homelessness

1. Where do you sleep most frequently? (check one)	☐ Shelters ☐ Couch Surfing ☐ Outdoors ☐ Other (specify): ☐ Refused	
2. How long has it been since you lived in permanent stable housing?	yrs/mo/d	Refused

B. Risks

3. In the pas	t six months, how many times have you			
a. Received health care at an emergency department/room?				Refused
b. Taken an ambulance to the hospital?				Refused
C.	Been hospitalized as an inpatient?			Refused
d. Used a crisis service, including sexual assault crisis, mental health crisis, family/intimate violence, distress centers and suicide prevention hotlines?				Refused
e. Talked to police because you witnessed a crime, were the victim of a crime, or the alleged perpetrator of a crime or because the police told you that you must move along?				Refused
f. Stayed one or more nights in a holding cell, jail or prison or juvenile detention, whether that was a short-term stay like the drunk tank, a longer stay for a more serious offence, or anything in between?				Refused
4. Have you	been attacked or beaten up since you've become homeless?	Υ	N	Refused
5. Have you threatened to or tried to harm yourself or anyone else in the last year?		N	Refused	
6. Do you have any legal stuff going on right now that may result in you being locked up, having to pay fines, or that make it more difficult to rent a place to live?		N	Refused	
7. Were you ever incarcerated when younger than age 18?		N	Refused	
8. Does anybody force or trick you to do things that you do not want to do? Y		N	Refused	
9. Do you ever do things that may be considered to be risky like exchange sex for money, run drugs for someone, have unprotected sex with someone you don't know, share a needle, or anything like that?		N	Refused	

C. Socialization and Daily Functioning

	ny person, past landlord, business, bookie, dealer, or government group like the lks you owe them money?	Y	N	Refused		
11. Do you ha fulfilled?	ve planned activities, other than just surviving, that make you feel happy and	Y	N	Refused		
1	12. Are you currently able to take care of basic needs like bathing, changing clothes, using a Y N Refused restroom, getting food and clean water and other things like that?					
13. Is your cu	13. Is your current lack of stable housing					
g.	Becauseyou ran away from your family home, a group home or a foster home?	Y	N	Refused		
h.	Because of a difference in religious or cultural beliefs from your parents, guardians or caregivers?	Y	N	Refused		
i.	Because your family or friends caused you to become homeless?	Υ	N	Refused		
j.	Because of conflicts over gender identity or sexual orientation?	Υ	N	Refused		
k.	Because of violence at home between family members?	Υ	N	Refused		
l.	Because of an unhealthy or abusive relationship, at home or elsewhere?	Y	N	Refused		

D. Wellness

14. Have you ever had to leave an apartment, shelter program, or other place you were staying because of your physical health?	Y	N	Refused	
15. Do you have any chronic health issues with your liver, kidneys, stomach, lungs or heart?	Υ	N	Refused	
16. Do you have any physical disabilities that would limit the type of housing you could access, or would make it hard to live independently because you'd need help?	Y	N	Refused	
17. When you are sick or not feeling well, do you avoid getting help?	Υ	N	Refused	
18. Are you currently pregnant, have you ever been pregnant or have you ever gotten someone pregnant?	Y	N	N/A or Refused	
19. Has your drinking or drug use led you to being kicked out of an apartment or program where you were staying in the past?	Y	N	Refused	
20. Will drinking or drug use make it difficult for you to stay housed or afford your housing?	Υ	N	Refused	
21. If you've ever used marijuana, did you ever try it at age 12 or younger?	Υ	N	Refused	
22. Have you ever had trouble maintaining your housing, or been kicked out of an apartment, shelter program or other place you were staying, because of:				
a. mental health issue or concern?	Υ	N	Refused	
b. a past head injury?	Υ	N	Refused	
c. A learning disability, developmental disability, or other impairment?	Υ	N	Refused	
	1	I	1	

23. Do you have any mental health or brain issues that would make it hard for you to live independently because you'd need help?	Y	N	Refused
24. Are there any medications that a doctor said you should be taking that, for whatever reason, you are not taking?	Y	N	Refused
25. Are there any medications like painkillers that you don't take the way the doctor prescribed or where you sell the medication?	Y	N	Refused

Follow-Up Questions

On a regular day, where is it easiest to find you and what time of day is easiest to do so?	place: time:: or Morning/Afternoon/Evening/Night
Is there a phone number and/or email where someone can safely get in touch with you or leave you a message?	phone: () email:

Thank you for taking part in our survey.

F-VI-SPDAT FOR FAMILIES (Do not change the order or wording of these questions) (scored)

Basic Information

2	☐ No second parent currently part of the household			
SPOUSE/PARENT	First Name	Nickname	Last Name	
SPOUS	AGE:		DOB:	
		Yes		No
	Consent to Participate			

Children

1. How many children under the age of 18 are currently with you?			Refused
How many children under the age of 18 are not currently with your family, but you have reason to believe they will be joining you when you get housed?			Refused
3. IF HOUSEHOLD INCLUDES A FEMALE: Is any member of the family currently pregnant?	Y	N	Refused
4. Please provide a list of children's names and ages:			
First Name Last Name			
			·

A. History of Housing and Homelessness

5.	Where do you and your family sleep most frequently? (check one)	☐ Shelters ☐ Couch Surfing ☐ Outdoors ☐ Other (specify):	
6.	How long has it been since you and your family lived in permanent	yrs/mo/d	Refused
	stable housing?		

B. Risks

7.	7. In the past six months, how many times have you or anyone in your family					
	g.	Received health care at an emergency department/room?			Refused	
	h.	Taken an ambulance to the hospital?			Refused	
	i.	Been hospitalized as an inpatient?			Refused	
	j.	Used a crisis service, including sexual assault crisis, mental health crisis, family/intimate violence, distress centers and suicide prevention hotlines?			Refused	
	k. Talked to police because they witnessed a crime, were the victim of a crime, or the alleged perpetrator of a crime or because the police told them that they must move along?				Refused	
	I. Stayed one or more nights in a holding cell, jail or prison, whether that was a short-term stay like the drunk tank, a longer stay for a more serious offence, or anything in between?				Refused	
8.	Hav	e you or anyone in your family been attacked or beaten up since they've	Y	N	Refused	
	bec	ome homeless?				
9.	Hav	e you or anyone in your family threatened to or tried to harm themself or	Y	N	Refused	
	any	one else in the last year?				
10.	Do	you or anyone in your family have any legal stuff going on right now that	Y	N	Refused	
	ma	ay result in them being locked up, having to pay fines, or that make it more				
	dif	ficult to rent a place to live?				
<u> </u>						

11.	Does anybody force or trick you or anyone in your family to do things that you	Υ	N	Refused
	do not want to do?			
12.	Do you or anyone in your family ever do things that may be considered to be	Y	N	Refused
	risky like exchange sex for money, run drugs for someone, have unprotected			
	sex with someone they don't know, share a needle, or anything like that?			

C. Socialization and Daily Functioning

13. Is there any person, past landlord, business, bookie, dealer, or government	Y	N	Refused
group like the CRA that thinks you or anyone in your family owe them			
money?			
14. Does everyone in your family have planned activities, other than just	Y	N	Refused
surviving, that make them feel happy and fulfilled?			
15. Is everyone in your family currently able to take care of basic needs like bathing, changing clothes, using a restroom, getting food and clean water and other things like that?	Y	N	Refused
16. Is your family's current homelessness in any way caused by a relationship that broke down, an unhealthy or abusive relationship, or because other family or friends caused your family to become evicted?	Y	N	Refused

D. Wellness

17. Has your family ever had to leave an apartment, shelter program, or other place you were staying because of the physical health of you or anyone in your family?	Y	N	Refused
18. Do you or anyone in your family have any chronic health issues with your liver, kidneys, stomach, lungs or heart?	Y	N	Refused
19. Does anyone in your family have any physical disabilities that would limit the type of housing you could access, or would make it hard to live independently because you'd need help?	Y	N	Refused

20. When someone in your family is sick or not feeling well, does your family avoid getting medical help?	Y	N	Refused
21. Has drinking or drug use by you or anyone in your family led your family to being kicked out of an apartment or program where you were staying in the past?	Y	N	Refused
22. Will drinking or drug use make it difficult for your family to stay housed or afford your housing?	Y	N	Refused
23. Has your family ever had trouble maintaining your housing, or been kicked out of ar place you were staying, because of:	ı apartme	ent, shelter	r program or other
a. A mental health issue or concern?	Υ	N	Refused
b. A past head injury?	Y	N	Refused
c. A learning disability, developmental disability, or other impairment?	Υ	N	Refused
24. Do you or anyone in your family have any mental health or brain issues that would make it hard for your family to live independently because help would be needed?	Y	N	Refused
25. Does any single member of your household have a medical condition, mental health concerns, and experience with problematic substance use?	Y	N	N/A or Refused
26. Are there any medications that a doctor said you or anyone in your family should be taking that, for whatever reason, they are not taking?	Y	N	Refused
27. Are there any medications like painkillers that you or anyone in your family don't take the way the doctor prescribed or where they sell the medication?	Y	N	Refused
28. YES OR NO: Has your family's current period of homelessness been caused by an experience of emotional, physical, psychological, sexual, or other type of abuse, or by any other trauma you or anyone in your family have experienced?	Y	N	Refused

E. Family Unit

29. Are there any children that have been removed from the family by a child protection service within the last 180 days?	Υ	N	Refused
30. Do you have any family legal issues that are being resolved in court or need to be resolved in court that would impact your housing or who may live within your housing?	Υ	N	Refused
31. In the last 180 days have any children lived with family or friends because of your homelessness or housing situation?	Y	N	Refused
32. Has any child in the family experienced abuse or trauma in the last 180 days?	Υ	N	Refused

33. IF THERE ARE SCHOOL-AGED CHILDREN: Do your children attend school more often than not each week?	Υ	N	N/A or Refused
34. Have the members of your family changed in the last 180 days, due to things like divorce, your kids coming back to live with you, someone leaving for military service or incarceration, a relative moving in, or anything like that?	Y	N	Refused
35. Do you anticipate any other adults or children coming to live with you within the first 180 days of being housed?	Υ	N	Refused
36. Do you have two or more planned activities each week as a family such as outings to the park, going to the library, visiting other family, watching a family movie, or anything like that?	Y	N	Refused
37. After school, or on weekends or days when there isn't school, is the total time childre interaction with you or another responsible adult	en spend	each day	where there is no
a. 3 or more hours per day for children aged 13 or older?	Υ	N	Refused
b. 2 or more hours per day for children aged 12 or younger?	Υ	N	Refused
38. IF THERE ARE CHILDREN BOTH 12 AND UNDER & 13 AND OVER: Do your older kids spend 2 or more hours on a typical day helping their younger sibling(s) with things like getting ready for school, helping with homework, making them	Y	N	N/A or Refused

Follow-Up Questions

On a regular day, where is it easiest to find you and what time of day is easiest to do so?	place: time:: or Morning/Afternoon/Evening/Night
Is there a phone number and/or email where someone can safely get in touch with you or leave you a message?	phone: () email:

Thank you for taking part in our survey.

Appendix H: Registry week count tally sheet, April 18 to April 20, 2018

Area (Route Number or survey location):	
Time:to	
Interviewer:	Contact phone #:

<u>Instructions</u>: For those who are not surveyed, please fill in the sheet below indicating the reason.

For those who are surveyed, enter a checkmark for every survey completed. At the end of your shift, add up the checkmarks and enter the total into the 'Totals' box on the bottom of the page.

		Reaso	on not Surve	yed	
#	Location (e.g., building, park, nearest intersection)	Declined	Already Responded	Screened Out (Enter Response to D)	Surveyed (checkmark below)
1					
2					
3					
4					
5					
6					
7					
8					
9					
10					
11					
12					
13					
14					
15					
16					

17			
18			
19			
20			

TOTAL

TOTAL NUMBER OF SURVEYS COMPLETED	

Appendix I: Consent form

CONSENT TO COLLECT AND USE PERSONAL INFORMATION AND PERSONAL HEALTH INFORMATION

The Regional Municipality of York ("the Region") is the designated Service Manager for provincial homelessness funding in York Region. The Region delivers programs and services and administers funding to local community agencies to help residents who are homeless or at-risk of homelessness.

As part of a mandatory initiative, the Region is conducting a homeless count that will include conducting surveys with members of the community who are homeless. Results from the survey will contribute to the understanding of homelessness in York Region and will help us to improve services. Information will also be used to understand your housing needs and the housing needs of people in our community experiencing homelessness.

I,		, agree to participate in the survey and understand that:
	(Print Name)	

- The Region may collect my personal information to support the survey, reporting requirements to Employment and Service Development Canada and the Province of Ontario, program planning and service referrals for housing supports or community programs and services.
- My information will only be used for the purposes above.
- My information will be entered into a secure database and only staff who need to know my information will have access to it. All staff who have access to my information have signed a confidentiality agreement.
- Participation in the survey is voluntary and will not impact my ability to receive services from the Region or community agencies.
- I can choose not to answer certain questions, take a break or end the survey early.
- I can withdraw or change my consent at any time by contacting the Project Manager, Homelessness Enumeration at 1-877-464-9675 ext. 72414 or Nancy.Lennox@york.ca .

Signature of Participant	Date	
Verbal consent received		
Name of Witness	 Date	

Appendix I: Consent form 77

Appendix J: I Count survey data tables

Table 1: Location of respondents on April 17, 2018

Response	I Count T	l Count Total 2018		
	#	%		
Emergency Shelter	73	33%		
Violence Against Women (VAW) Shelter	22	10%		
Transitional Housing	33	15%		
Someone Else's Place	53	24%		
Hotel/Motel	4	2%		
Outdoor/Public space	31	14%		
Own place*	2	1%		
Decline to answer	6	3%		
Total	224	102%**		

Survey question: Where are you staying tonight?

Table 2: Location of respondents during 2016 Point-in-Time Count

Location	Count Me In Total 2016		
Location	#	%	
Emergency Shelter or Seasonal overnight shelter	91	64%	
VAW Shelter	30	21%	
Transitional Housing or Institutional care, NFA	17	12%	
Street / Public space	5	3%	
Total	143	100%	

Survey question: Where are you staying tonight?

Table 3: Gender

		t Total 18	Count Me ir	n Total 2016
Response	#	%	#	%
Male/Man	125	56%	69	48%
Female/Woman	95	42%	74	52%
Genderqueer/Gender Non-Conforming, Don't Know, or Decline to answer*	4	2%	NA	NA
Total	224	100%	143	100%

Survey question: What gender do you identify with?

^{*}Own place refers to 2 respondents who had their own place on Tuesday but became homeless later during Registry Week

^{**}Percentages do not add to 100 due to rounding

^{*}Responses have been merged to maintain respondent anonymity

Table 4: Age of respondents

Response	I Count Total Count Me		In Total 2016	
	#	%	#	%
16-24	58	26%	48	34%
25-64	154	69%	88	62%
65+	9	4%	5	3%
Decline to answer	3	1%	2	1%
Total	224	100%	143	100%

Survey question 2018: How old are you? [If unsure, ask for best estimate] Survey question 2016: How old are you? Or, What year were you born?

Table 5: Age of first homeless experience

Response	l Count Total 2018		
	#	%	
0-14 years old	21	9%	
15-24	77	34%	
25-34	32	14%	
35-44	27	12%	
45-54	34	15%	
55+*	25	11%	
Decline to answer	8 4%		
Total	224	99%**	

Survey question: How old were you the first time you experienced homelessness?

Table 6: Have been in foster care or group home

Response	l Count Total 2018		
	#	%	
Yes	42	19%	
No	177	79%	
Don't know	2	1%	
Decline to answer	3	1%	
Total	224	100%	

Survey question: Have you ever been in foster care and/or a group home?

^{*}Responses have been merged (age category 55-64 and 65 and over) to maintain respondent anonymity

^{**}Percentages do not add to 100 due to rounding

Table 7: Household composition

Response	I Count Total 2018		Count Me Ir	n Total 2016
	#	%	#	%
Single/no family members staying with respondent the night of survey	177	79%	109	76%
Multi-person family with children Includes partner with child(ren), another adult with child(ren), and lone parent	25	11%	14	10%
Multi-person family without children Includes with partner, with another adult, with partner and another adult families	19	8%	17	11%
Decline to answer	3	1%	3	2%
Total	224	99%*	143	99%*

Survey question: What family members are staying with you tonight?

Table 8: Indigenous identity or ancestry

Response	l Count Total 2018		Count Me Ir	n Total 2016
	#	%	#	%
Yes	37	17%	19	13%
No	177	79%	124	87%
Don't know	7	3%	0	0%
Decline to answer	3	1%	0	0%
Total	224	100%	143	100%

Survey question 2018: Do you identify as Indigenous or do you have Indigenous ancestry?

Survey question 2016: Self-identified as Indigenous or have Indigenous ancestry

Table 9: Sexual orientation

Response	I Count Total 2018		
	#	%	
LGBTQ2S	17	8%	
Straight/Heterosexual	197	88%	
Don't know or Decline to answer	10	4%	
Total	224 100%		

Survey question: How do you describe your sexual orientation, for example straight, gay, lesbian?

^{*}Percentages do not add to 100 due to rounding

Table 10: Self-identified as LGBTQ

Response	Count Me In Total 2016	
especial control	#	%
Yes	11 [7 youth]	8%
No	125	87%
No Response	7	5%
Total	143	100%

Survey question: Do you identify as part of the LGBTQ2 community? [LBGTQ2 refers to Lesbian, Gay, Bisexual, Transgender, Queer, 2-Spirited]

Table 11: Came to Canada as Immigrant, Refugee, or Refugee Claimant

Response	I Count Total 2018 # %	
Yes, Immigrant	26	12%
Yes, Refugee or Refugee Claimant	10	4%
No	180	80%
Don't know	3	1%
Decline to answer	5	2%
Total	224	99%*

Survey question: Did you come to Canada as an immigrant, refugee or refugee claimant?

Table 12: Identify as part of ethno-cultural group

Response	I Count Total 2018		
	#	%*	
White	148	66%	
Black or African Canadian	30	13%	
Aboriginal or Indigenous^	23	10%	
Asian (e.g., Chinese, Korean, Japanese, etc.)	6	3%	
West Asian (e.g., Iranian, Afghan, etc.)	6	3%	
Other (Hispanic or Latin American, Arab, or South Asian, e.g. East Indian, Pakistani, Sri Lankan, etc.)+	13	6%	
South-East Asian (e.g. Vietnamese, Cambodian, Malaysian, Laotian, etc.)	0	0%	
Filipino	0	0%	
Don't know	2	1%	
Decline to answer	5	2%	

Survey question: What racial group do you identify with?

^{*}Percentages do not add to 100 due to rounding

^{*}Percentages will not add to 100 because respondents could select more than one answer.

Note: 14 respondents (6%) identified with two racial groups.

^The percentage of respondents who identified as being Aboriginal or Indigenous in this table was lower than the percentage that reported Indigenous identity or ancestry (Table 8).

+ Responses have been merged to maintain respondent anonymity

Table 13: Language respondents feel best able to express themselves

Response	l Count Total 2018		
	#	%	
English	204	91%	
French	0	0%	
English and another language other than French	8	4%	
Another language other than English or French	9	4%	
No preference between English or French	1	0%	
Decline to answer	2	1%	
Total	224	100%	

Survey question: In what language do you feel best able to express yourself?

Table 14: Length of time in York Region

Response	I Count Total 2018		
	#	%	
1 year or less	57	25%	
More than 1 year to 5 years	41	18%	
More than 5 years	58	26%	
Always been here	56	25%	
Don't know or decline to answer	12	5%	
Total	224	99%*	

Survey question: How long have you been in York Region?

Table 15: Moved to York Region in the Past year, 2016

Dornanca	Count Me In Total 2016		
Response	#	%	
Yes	47	33%	
No	96	67%	
Total	143	100%	

Survey question: Did you move to York Region in the past year?

^{*}Percentages do not add to 100 due to rounding

Table 16: Veterans in 2018 and 2016

Response	I Count Total 2018		Count Me Ir	n Total 2016
	#	%	#	%
Yes, Military or RCMP	6	3%	5	3%
No	212	95%	138	97%
Don't know	3	1%	0	0%
Decline to answer	3	1%	0	0%
Total	224	100%	143	100%

2018 survey question: Have you ever had any service in the Canadian Military or RCMP? [Military includes Canadian Navy, Army, or Air Force]

2016 survey question: Have you ever had any military service in the Canadian Military or RCMP? [Military includes Canadian Navy, Army, or Air Force]

Table 17: Income source(s), 2018

Response	l Count Total 2018		
Nesponse	#	%	
Welfare/Social Assistance (Ontario Works)	89	40%	
Disability Benefits (e.g. ODSP, CPP-D, WSIB, etc)	67	30%	
Employment	39	17%	
No income	19	8%	
Informal employment (e.g. bottle returns,			
panhandling)	12	5%	
Seniors Benefits (e.g. CPP/OAS/GIS)	12	5%	
Child and Family Tax benefits	11	5%	
GST Refund	8	4%	
Other (including Employment Insurance, money			
from family and friends, and other)	12	5%	
Decline to answer	7	3%	

Survey question: What are your sources of income?

Percentages will not add to 100 because respondents could select more than one answer

Table 18: Income source(s), 2016

Response	Count Me In Total 2016		
Nesponse	#	%*	
Ontario Works	67	47%	
Employment	30	21%	
Disability benefits	16	11%	
No income	16	11%	
Other	29	20%	
No response	1	1%	

Survey question: Wheredoyou getyour money from?

Percentages will not add to 100 because respondents could select more than one answer

Table 19: Reasons for current loss of housing, 2018

Response	l Count Total 2018			
	#	%		
Family conflict (conflict with				
parent/guardian/spouse/partner)	55	25%		
Job loss	35 16%			
Illness/medical condition, hospitalization, or				
treatment program	33	15%		
Unable to pay rent/mortgage	31	14%		
Addiction or substance use or mental health	30	13%		
Domestic abuse (abuse by				
parent/guardian/spouse/partner)	30	13%		
Unsafe housing conditions	24	11%		
Home sold, foreclosed, or no longer available	12	5%		
Conflict with landlord	11	5%		
Incarcerated (jail or prison)	11	5%		
Eviction	8	4%		
Abuse by other	6	3%		
Other (e.g. conflict with others, conflict with law				
/ legal issues, death of family member, others)	22	10%		
Don't know	2 1%			
Decline to answer	6	3%		

Survey question: What happened that caused you to lose your housing most recently? [Housing does not include temporary arrangements, (e.g. couch surfing) or shelter stays.]

Percentages will not add to 100 because respondents could select more than one answer

Table 20: Reasons for current loss of housing, 2016

Response	Count Me Ir	Count Me In Total 2016		
	#	%*		
Family conflict	39	28%		
Domestic abuse	34	24%		
Evicted or 'kicked out'	27	19%		
Unsafe housing conditions	22	16%		
Illness/medical condition, hospitalization, or				
treatment program	14	10%		
Job loss	13	9%		
Mental health/addiction or substance use	9	6%		
Incarcerated	3	2%		
Conflict with roommate or friend	3	2%		
Other	14	10%		
No response	8	6%		

Survey question: What happened that caused you to lose your housing most recently? ['Housing' does not include temporary arrangements (e.g. couch surfing) or shelter stays.]

Table 21: Identified with chronic or acute medical condition

	l Count Total 2018		
Response	#	%	
Yes	83	37%	
No	116	52%	
Don't know	4	2%	
Decline to answer	21	9%	
Total	224	100%	

Survey question: Do you identify with having any of the following: Chronic/acute medical condition

Table 22: Identified with physical disability

D	l Count Total 2018		
Response	#	%	
Yes	69	31%	
No	126	56%	
Don't know	3	1%	
Decline to answer	26	12%	
Total	224	100%	

Survey question: Do you identify with having any of the following: Physical disability

Table 23: Identified with an addiction

Response	l Count Total 2018		
Response	#	%	
Yes	77	34%	
No	128	57%	
Don't know	1	0.5%	
Decline to answer	18	8%	
Total	224	99.5%*	

Survey question: Do you identify with having any of the following: Addiction

Table 24: Identified with mental health issue

	I Count Total 2018		
Response	#	%	
Yes	107	48%	
No	97	43%	
Don't know	9	4%	
Decline to answer	11	5%	
Total	224	100%	

Survey question: Do you identify with having any of the following: Mental Health Issue

^{*}Percentages do not add to 100 due to rounding

Table 25: Number of times homeless in the past year, 2018 and 2016

Response	l Count T	otal 2018	Count Me In Total 2016		
Response	#	%	#	%	
1 time	129	58%	89	62%	
2 times	32	14%	22	15%	
3 or more times	47	21%	24	17%	
Decline to answer	16	7%	8	6%	
Total	224	100%	143	100%	

Survey question 2018: In total, how many <u>different times</u> have you experienced homelessness over the PAST YEAR? [Best estimate]

Table 26: Length of time homeless in the past year, 2018 and 2016

	I Count T	otal 2018	Count Me In Total 2016		
Response	#	%	#	%	
Up to 3 months	67	30%	62	43%	
3 months to under 6 months	40	18%	24	17%	
6 months to under 12 months	40	18%	47	33%	
1 year	60	27%	-24	-17%	
Decline to answer	17	8%	10	7%	
Total	224	101%*	143	100%	

Survey question 2018: In total, how <u>much time</u> have you been homeless over the PAST YEAR? [Best estimate] Survey question 2016: Over the past year, how much time have you been homeless? [Includes this time. Best estimate] *Percentages do not add to 100 due to rounding

Table 27: Stayed in emergency shelter in the past year

Response	I Count Total 2018		
	#	%	
Yes	169	75%	
No	53	24%	
Decline to answer	2	1%	
Total	224	100%	

Survey question 2018: Have you stayed in an emergency shelter in the past year? For example, Porter Place, Leeder Place, Kevin's Place, Belinda's Place 360 kids, Sutton Youth Shelter, Inn from the Cold, Out of the Cold, or any others?

Table 27: Acuity level by respondent type

Client Type	Low A	Acuity	Mediu	ım Acuity	High	n Acuity	Total Re	spondents
	#	%	#	%	#	%	#	%
Youth	9	14%	33	52%	21	33%	63	99%*
Single	18	15%	56	47%	46	38%	120	100%
Family	4	11%	16	43%	17	46%	37	100%

^{*}Percentages do not add to 100 due to rounding

Appendix K: Homeless count results from the Greater Toronto and Hamilton Area and Simcoe County

This Table summarizes the findings of homelessness population counts in the GTHA (Toronto, Hamilton, Peel, Durham, York) and Simcoe. The methodologies used to conduct homeless counts in other jurisdictions vary.

Homeless Count Results from the Greater Toronto and Hamilton Area and Simcoe

Municipality	Methodology	Year of Count	City Population, Census 2016	Total # homeless	Percent of Total Population
Toronto	Point-in-Time Count	2018	2,731,571	8,715	0.32%
Hamilton	Point-in-Time Count	2018	536,917	504	0.09%
Peel	Point-in- Time/Registry	2018	1,381,744	875	0.06%
Durham Region	Point-in- Time/Registry	2018	645, 862	291	0.05%
Simcoe County (not GTHA, but neighbor to York)	Point-in- Time/Registry	2018	479,650	697	0.15%
York Region	Point-in- Time/Registry	2018	1,109,909	389	0.04%

Appendix L: Comparison of homeless count data points across jurisdictions

Comparison of Homeless Count Data Points Across Jurisdictions

	Toronto 2018 (full report)	Hamilton 2018	Peel 2018	Durham (full report) 2018	Simcoe County (full report) 2018	York 2018
Male	54%	66%	61%	52%	61%	56%
Female	42%	32%	34%	47%	39%	42%
Transgendered/Gendernon- conforming	3%	2 %	1%	1%	NA	1.5%
Youth 16-24	10%	13%	23%	16%	18%	26%
Adult 25-64	83%	83%	59%	75%	79%	69%
Seniors 65+	5%	4%	(55+) 16%	5%	3%	4%
Chronic	47%	NA	32%	39%	57%	45%
3+ episodes	14%	NA	24%	13%	21%	21%
Indigenous	16%	22%	9%	21%	29%	17%
Veterans	5%	NA	2%	4%	5%	3%
LGBTQ2S	11%	NA	8%	9%	8%	8%
Immigrants, refugees or refugee claimants	Immigrant 19% Refugee/Asylum Claimant 30%	NA	Refugee/Refugee claimant: 3%	9%	5%	16%

^{*}Figures from Hamilton and Peel are preliminary results of 2018 counts

Appendix M: Definitions

At-Risk of Homelessness

Refers to persons who are not homeless, but whose current economic and/or housing situation is precarious and/or does not meet public health, or safety standards.

Chronic Homelessness

Refers to people, often with disabling conditions (e.g., chronic physical or mental illness, substance abuse problems), who are currently homeless and have been homeless for six months or more in the past year (i.e., have spent more than 180 cumulative nights in a shelter or place not fit for human habitation).

Emergency Shelter

A facility designed to meet the immediate needs of people who are experiencing homelessness. Emergency shelters may target specific sub-populations, including women, families, youth or Indigenous persons. These shelters typically have minimal eligibility criteria, may offer shared sleeping facilities and amenities, and may expect clients to leave in the morning. They may offer food, clothing or other services.

Emergency Sheltered

Those staying overnight in shelters for people who are experiencing homelessness, including extreme weather shelters such as Out of the Cold programs and crash beds, and shelters for those impacted by violence.

This would include those who have received hotel/motel vouchers where no emergency shelters exist or in overflow situations.

Homelessness

The situation of an individual or family without stable, permanent, appropriate housing, or the immediate prospect, means and ability of acquiring it.

Known Locations

Public spaces where people experiencing homelessness are known to congregate.

Magnet Event

A magnet event is a social engagement strategy used to draw people to a common place on a given day to share information and carry out enumeration for those willing to participate. Magnet events may be used to reach people who are marginalized and underrepresented among those using homelessness services, such as youth and Indigenous Peoples.

Magnet events are often well publicized in advance and may provide food, entertainment or presentations on topics of interest to particular subgroups.

Provisionally Accommodated

Refers to those who are homeless and whose accommodation is temporary or lacks security of tenure.

Provisional accommodations may include: staying with friends/acquaintances, correctional institutions, hospitals, and residential treatment.

This does not include emergency shelters, group homes, retirement homes, long-term care homes, and crown ward facilities.

Transitional Housing

Supportive, yet temporary type of accommodation that is meant to bridge the gap from homelessness to permanent housing by offering elements such as structure, supervision, support, life skills, and education.

Appendix M: Definitions 89

Unsheltered

Living on the street or in places not intended for human habitation.

Violence Against Women (VAW) Shelter

Community-based emergency shelter and crisis support services offered for women and their dependents who have experienced violence and/or abuse.

Services are delivered with the recognition that women access shelter services on a voluntary basis, and that women have the right to make their own choices and decisions about the services they receive. Shelter services are intended to be womencentred, to support the safety of women and dependents fleeing violence, and to focus on each woman's individual immediate and long-term needs.

Veteran

Any former member of the Canadian Armed Forces who successfully underwent basic training and is honourably released.

Most Vulnerable

For the purposes of the count, 'most vulnerable' refers specifically to homeless individuals who are assessed as having complex needs and are at-risk of death from homelessness and/or those who are chronic (have been homeless for more than six months or have had 180 shelter stays) or episodically homelessness (homeless three or more times per year or 180 shelter stays).

Appendix N: Endnotes

¹ Gaetz, S., Dej, E., Richter, T.m Redman, M. The State of Homelessness in Canada 2016. Toronto: Canadian Observatory on Homelessness Press. https://homelesshub.ca/sites/default/files/SOHC16_final_200ct2016.pdf (accessed Jan 14, 2019).

Appendix N: Endnotes 91

² York Region, York Region 2016 Census Release Report: Facts at a Glance, York Region 2016 Census Population by Local Municipality. https://www.york.ca/wps/wcm/connect/yorkpublic/63e7aab9-b98c-4668-9388-c9d988b0ae1c/18013 censusBulletin2016PopulationDwellingMar2018.pdf?MOD=AJPERES (accessed March 12, 2019).

³ Government of Ontario, A Place to Call Home: Report of the Expert Advisory Panel on Homelessness, 2015. http://www.mah.gov.on.ca/AssetFactory.aspx?did=11038 (accessed January 30, 2019).

⁴ Gaetz, S.; Barr, C.; Friesen, A.; Harris, B.; Hill, C.; Kovacs-Burns, K.; Pauly, B.; Pearce, B.; Turner, A.; Marsolais, A. (2012) Canadian Definition of Homelessness. Toronto: Canadian Observatory on Homelessness Press. https://www.homelesshub.ca/sites/default/files/COHhomelessdefinition.pdf (accessed March 14, 2019).

⁵ Gaetz et al., Canadian Definition of Homelessness, 2012.

⁶ York Region, 2016 Census Release – Housing, 2016. <u>https://www.york.ca/wps/wcm/connect/yorkpublic/90332c5f-d7b9-4582-afcc-6ef44ee0ffef/2016+Census+Report+Housing.pdf?MOD=AJPERES (accessed March 11, 2019).</u>

⁷ Canadian Housing and Mortgage Corporation, Rental Market Survey, Fall 2018. https://eppdscrmssa01.blob.core.windows.net/cmhcprodcontainer/sf/project/cmhc/pubsandreports/rental-market-reports-major-centres/2018/rental-market-reports-toronto-64459-2018-a01-en.pdf?sv=2017-07-29&ss=b&srt=sco&sp=r&se=2019-05-09T06:10:51Z&st=2018-03-11T22:10:51Z&spr=https,http&sig=0Ketq0sPGtnokWOe66BpqguDljVgBRH9wLOCg8HfE3w%3D (accessed March 5, 2019).

⁸ York Region, Housing Solutions: A Place for Everyone, York Region's 10-Year Housing Plan, 2016. https://www.york.ca/wps/wcm/connect/yorkpublic/6d4041f7-3ad5-4c13-8b6a-2686289a0c3e/Housing+Solutions+Progress+Report_2016.pdf?MOD=AJPERES (accessed January 14, 2019).

⁹ Toronto Real Estate Board 2018 Market Watch Reports, 2018

¹⁰ York Region, Planning and Economic Development, 2018.

¹¹ York Region, York Region 2016 Census Release Report: Facts at a Glance, Housing in York Region. https://www.york.ca/wps/wcm/connect/yorkpublic/90332c5f-d7b9-4582-afcc-6ef44ee0ffef/2016+Census+Report+Housing.pdf?MOD=AJPERES (accessed January 14, 2019).

Statistics Canada. 2013. York, RM, Ontario (Code 3519) (table). National Household Survey (NHS) Profile. 2011 National Household Survey. Statistics Canada Catalogue no. 99-004-XWE. Ottawa. Released September 11, 2013. http://www12.statcan.gc.ca/nhs-enm/2011/dp-pd/prof/index.cfm?Lang=E (accessed January 30, 2019).

¹³ Goering, P., Veldhuizen, S., Watson, A., Adair, C., Kopp, B., Latimer, E., Nelson, G., MacNaughton, E., Streiner, D., & Aubry, T. National At Home/Chez Soi Final Report, 2014. Calgary, AB: Mental Health Commission of Canada.

https://www.mentalhealthcommission.ca/sites/default/files/mhcc_at_home_report_national_cross-site_eng_2_0.pdf (accessed January 14, 2019).

¹⁴ Goering et al., National At Home/Chez Soi Final Report, 2014.

¹⁵ Ministry of Municipal Affairs, Guidelines for Service Manager Homeless Enumeration, February 2018. http://www.mah.gov.on.ca/AssetFactory.aspx?did=15968 (accessed March 15, 2019).

¹⁶ York Region, What if York Region were a Village of Just 100, August 2018. https://www.york.ca/wps/wcm/connect/yorkpublic/671a722b-22f8-49cb-8437-9bcfbfea8183/Village-of-100-People-2016.pdf?MOD=AJPERES (accessed January 14, 2019).

¹⁷ Gaetz, S., O'Grady, B., Kidd, S. & Schwan, K. Without a Home, The National Youth Homelessness Survey, 2016. https://www.homelesshub.ca/sites/default/files/attachments/WithoutAHome-final.pdf (accessed January 14, 2019).

¹⁸ York Region, Village of 100, 'Population'.

¹⁹ York Region, York Region Seniors Strategy: Thinking Ahead, November 2016. https://www.york.ca/wps/wcm/connect/yorkpublic/2d5d45ba-1f1f-4f0f-9155-6b2371da440e/YR+Seniors+Strategy.pdf?MOD=AJPERES (accessed January 14, 2019).

²⁰ York Region, 2016 Census Release – Population, Dwelling, Age and Sex, 2016. https://www.york.ca/wps/wcm/connect/yorkpublic/63e7aab9-b98c-4668-9388-c9d988b0ae1c/18013_censusBulletin2016PopulationDwellingMar2018.pdf?MOD=AJPERES (accessed January 14, 2019).

²¹ Statistics Canada, 2016 Census of Population, Statistics Canada Catalogue no. 98-400-X2016156. Ottawa. Released November 29, 2017. https://www12.statcan.gc.ca/census-recensement/2016/dp-pd/prof/index.cfm?Lang=E (Accessed January 14, 2019).

²² York Region, York Region 2016 Census Release – Facts and a Glance: Distribution of Recent Immigrants: Immigration and Ethnocultural Diversity, https://www.york.ca/wps/wcm/connect/yorkpublic/d9718dce-0c1d-418c-9309-3d887c8fdfb5/17-7372+2016+Census+Release-Immigration_20171107_1119.pdf?MOD=AJPERES (accessed January 14, 2019).

²³ York Region, York Region 2016 Census Release – Facts and a Glance: Distribution of Recent Immigrants: Immigration and Ethnocultural Diversity.

²⁴ York Region, York Region 2016 Census Release – Facts and a Glance: Distribution of Recent Immigrants: Immigration and Ethnocultural Diversity.

²⁵York Region, Village of 100, 'Language'.

²⁶ Ministry of Municipal Affairs, Guidelines for Service Manager Homeless Enumeration, February 2018.



17250 Yonge Street Newmarket, Ontario, L3Y 6Z1 1-877-464-9675